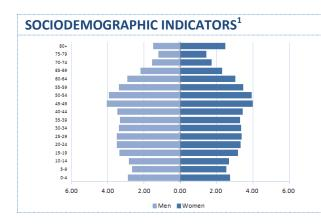
CHILE



Total population: 17,269,500
 Average annual deaths: 98,200
 Life expectancy at birth (years):

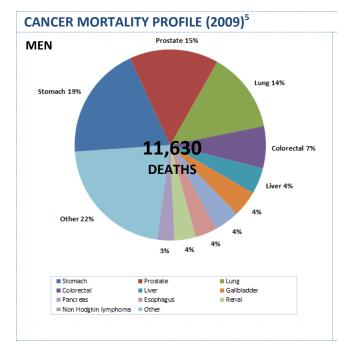
Total: 79 Male: 76 Female: 82

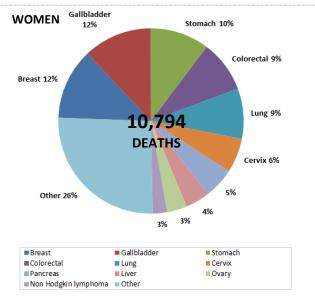
Adult literacy rate: 98.6

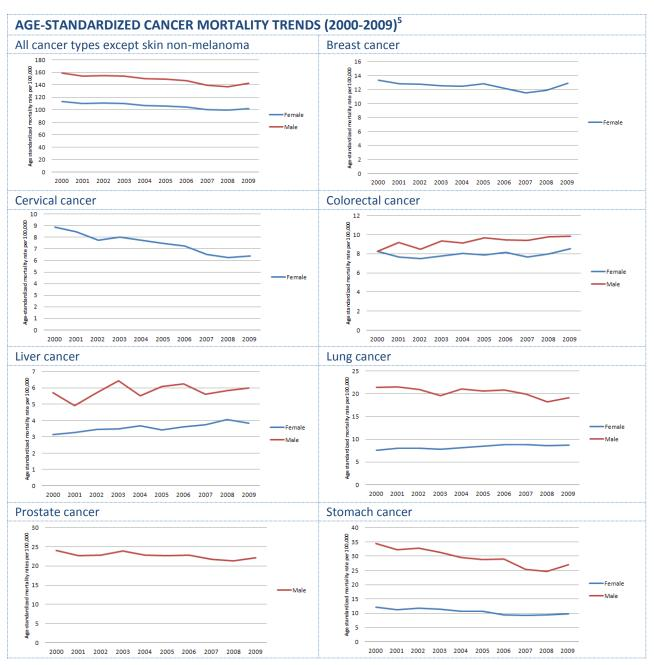
Gross national income US\$ per capita: 9,470

RISK FACTORS			
Prevalence of:	Total (%)	Male (%)	Female (%)
Current tobacco smokers among adults ^{2,a}	41.0	44.0	38.0
Current use of any tobacco product among youth ^{2,b}	35.1	29.8	39.8
Fruit and vegetable intake in adults ^{1,c}	15.8	13.6	17.9
Alcohol consumers, past 12 months ³	67.6	75.3	60.2
Low physical activity in adults ^{1,d}	75.4	79.1	71.8
Obesity among adults (BMI ≥30) ¹	28.7	21.8	35.5
HPV prevalence (women with normal cytology) ⁴	•••	•••	11.2

Notes: a: age-standardized prevalence of tobacco smoking in adults (15 years+), 2011; b: Subnational data from the Global Youth Tobacco Survey, Santiago, 2008; c: % who eat 5 or more servings of fruit and vegetables per day; d: % who are physically active for <600 met minutes; BMI: Body Mass Index; HPV: Human Papillomavirus.







Average annual percent change Cancer type Sex		Number of deaths (2009)	ASMR (2009)	AAPC
All cancer types	Male	11,630	143.41	-1.48*
7.5	Female	10,794	102.26	-1.40*
Breast cancer		1,338	12,92	-0.83
Cervical cancer		646	6,38	-3.76*
Colorectal cancer	Male	829	10.25	1.54*
	Female	977	8.92	0.46
Liver cancer Ma	Male	518	6.40	0.92
	Female	461	4.24	2.06*
Lung cancer	Male	1,585	19.56	-1.35*
	Female	947	9.07	1.47*
Prostate cancer		1,753	22.11	-0.97*
Stomach cancer	Male	2,235	27.49	-3.29*
	Female	1,115	10.16	-2.81*

Notes: ASMR: Age-standardized mortality rate; AAPC: Average annual percent change; *: The AAPC is significantly different from zero at p=0.05.

CANCER PLANS AND CANCER REGISTRATION ⁶		
National integrated NCD policy, strategy or action plan		
Is there a national integrated NCD policy, strategy or action plan?	Yes	
Is cancer included in the overall NCD plan?	Yes	
First year of implementation	2012	
Cancer policy, strategy or action plan		
Is there a cancer policy, strategy or action plan?	Yes	
First year of implementation	2005	
Cancer registry		
Is there a cancer registry?	Yes	
Scope (national vs. subnational)?	Subnational	
Type of registry (population vs. hospital based)?	Population based	
Last year with available data	2011	

CANCER PRIMARY PREVENTION POLICIES		
Tobacco control ²		
All public spaces are completely smoke free	All public spaces are completely smoke free	
Raised taxes on tobacco?	Taxes are 81% of the final price	
Health warning labels about the dangers of tobacco?	Large warnings with all appropriate features	
Bans on tobacco advertising, promotion and sponsorship?	Ban on all forms of direct and indirect advertising	
Overweight and obesity prevention and control ⁶		
Is there a policy, strategy or action plan for reducing overweight/obesity? (First year of implementation)	Yes (2011)	
Harmful use of alcohol prevention and control ⁶		
Is there a policy, strategy or action plan for reducing harmful use of alcohol? (First year of implementation)	Yes (2010)	
HPV vaccination in national immunization program? ⁷	No	
Year of introduction/target age group/delivery strategy	N/A	
Estimated 3-dose coverage (calendar year)	N/A	
HBV vaccination in national immunization program? ⁷ Yes		
Year of introduction/target age group	1996/2m-4m-6m	
Estimated 3-dose coverage (2012)	90%	

CANCER SCREENING		
Cervical cancer		
Guidelines ⁸		
Are there cervical cancer screening guidelines available?	Yes	
Guideline recommendations (tests/age groups/frequency)	Pap test/women aged 25-64 years/every 3 years	
Availability and coverage of screening services		
Cervical cytology ⁶	Generally available in the public and the private sectors	
Visual inspection with acetic acid ⁶	Generally <u>not</u> available in the public and the private sectors	
Screening coverage ⁹	60% women aged 25-64 years with a Pap test in the past 3 years (2011)	

CANCER SCREENING		
Breast cancer		
Guidelines ¹⁰		
Are there breast cancer screening guidelines available?	Yes	
Guideline recommendations (tests/age groups/frequency)	Mammography/women 50-74 years of age/every 2 years	
Availability and coverage of screening services		
Clinical breast examination ⁶	Generally available in the public and the private sectors	
Mammography ⁶	Generally available in the public and the private sectors	
Screening coverage ¹¹	31.8% women aged 50 years (public sector, 2006-2008)	
Colorectal cancer		
Guidelines ¹²		
Are there colorectal cancer screening guidelines available?	Yes	
Guideline recommendations (tests/age groups/frequency)	Fecal occult blood test/50 years of age or older/annual	
Availability and coverage of screening services		
Fecal occult blood test or fecal immunological test ⁶	Generally available in the public and the private sectors	
Exam or colonoscopy ⁶	Generally available in the public and the private sectors	
Screening coverage		

CANC	ER TREATMEI	NT AND PALLIATIVE CARE
Radiotherapy ¹³		Oral morphine ⁶
Availability of services in the public sector? ⁶	Generally available	Availability in the public health sector? Generally available
Total energy teletherapy units/million inhabitants	2.9	Covered by health insurance or publically funded? Yes
Total radiotherapy centers	27	Appears in the national list of essential medicines? Yes
Radiation oncologists	55	Opioid consumption ¹⁴
Medical physicists	16	Total morphine equivalence, per capita 11.28
Chemotherapy ⁶	*	Community/home care ⁶
Availability of services in the public sector?	Generally available	Are community/home care services available in the public sector for people with advanced stages of NCDs? available

Notes: ...: Information not available; N/A: Not applicable; m: months.

Sources:

- (1) PAHO. Non communicable Diseases in the Americas: Basic Health Indicators 2011. Washington D.C, USA, 2011.
- (2) PAHO. Tobacco Control Report for the Region of the Americas, 2013. Washington D.C, USA, 2013.
- (3) WHO. Global Information System on Alcohol and Health, retrieved August 28,2013, from http://bit.ly/17zhuqZ.
- (4) ICO. Information Center on HPV and Cancer, retrieved August 28, 2013, from http://www.hpvcentre.net/.
- (5) PAHO/WHO Mortality Database, 2012.
- (6) PAHO/WHO Survey on National Capacity for the Prevention and Control of Non-communicable Diseases, 2013.
- (7) PAHO/WHO Comprehensive Family Immunization Unit. Immunization Country Profiles, retrieved August 28, 2013, from http://bit.ly/1dn4Td3; Immunization Reported Coverage in the Americas, by vaccine, retrieved August 28, 2013 from http://bit.ly/1dn59ZK.
- (8) Ministry of Health of Chile. Guía Clínica Cáncer Cervicouterino. Gobierno de Chile, 2010, retrieved August 28, 2013 from: http://bit.ly/19vPmFd.
- (9) Network of National Cancer Institutes of the South American Union (RINC/UNASUR). Informe preliminar reducido sobre la situación del control del cáncer de cuello uterino en 8 países de Latinoamérica. 2012
- (10) Ministry of Health of Chile. Guía clínica cancer de mama. Ministerio de salud, 2010, retrieved August 28, 2013 from http://bit.ly/14YD8H8.
- (11) Ministry of Health of Chile. Programa nacional de cáncer de mama Chile, 1995-2009. Taller internacional de tamizaje de cáncer de mama, 2009, retrieved August 28, 2013 from http://bit.ly/19vSJMk.
- (12) Ministry of Health of Chile. Guía Clínica AUGE. Cáncer colorectal en personas de 15 años y más. Series Guías Clínicas MINSAL 2013. Gobierno de Chile, retrieved August 28, 2013 from http://bit.ly/1dq1DxH.
- (13) WHO/IAEA Directory of Radiotherapy Centers (DIRAC) Database, retrieved August 28, 2013 from http://www-naweb.iaea.org/nahu/dirac/.
- (14) University of Wisconsin. WHO Collaborating Centre for Pain Policy and Palliative Care, Opioid Consumption Database 2010, retrieved August 28, 2013, from http://www.painpolicy.wisc.edu/countryprofiles/amro.