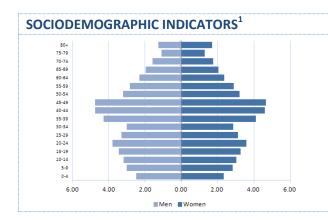
## **CUBA**



Total population: 11,253,700

Average annual deaths: 83,900

Life expectancy at birth (years):

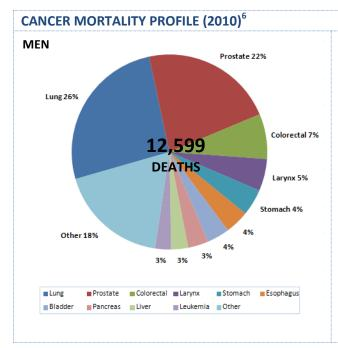
Total: 79 Male: 77 Female: 81

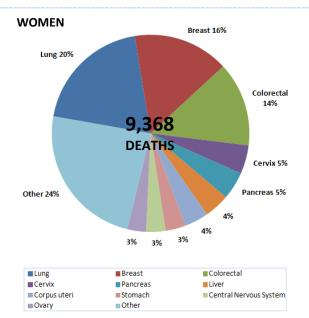
Adult literacy rate: 99.8%

Gross national income US\$ per capita: 5,500

RISK FACTORS			
Prevalence of:	Total (%)	Male (%)	Female (%)
Current tobacco smokers among adults <sup>2,a</sup>	23.7	31.1	16.4
Current use of any tobacco product among youth <sup>3</sup>	17.1	19.8	15.0
Fruit and vegetable intake in adults <sup>1,b</sup>			•••
Alcohol consumers, past 12 months <sup>4</sup>	45.6	67.2	24.5
Low physical activity in adults <sup>1,c</sup>			
Obesity among adults (BMI ≥30) <sup>1</sup>	20.5	13.3	27.5
HPV prevalence (women with normal cytology) <sup>5</sup>			

Notes: a: current tobacco smoking in adults (15 years+); b: % who eat 5 or more servings of fruit and vegetables per day; c: % who are physically active for <600 met minutes; BMI: Body Mass Index; HPV: Human Papillomavirus.







Cancer type	Sex	Number of deaths (2010)	ASMR (2010)	AAPC
All cancer types	Male	12,599	164.31	0.8*
	Female	9,368	112.01	0.43*
Breast cancer		1,470	17.58	0.55*
Cervical cancer		439	5.64	0.1
Colorectal cancer	Male	938	11.95	0.73
	Female	1,295	14.14	0.13
Liver cancer	Male	357	4.71	-0.59
	Female	387	4.50	-0.14
	Male	3,286	43.20	0.5
	Female	1,842	22.19	2.42*
Prostate cancer		2,779	34.06	1.67*
Stomach cancer	Male	552	7.21	-0.26
	Female	311	3.56	-0.78

Notes: ASMR: Age-standardized mortality rate; AAPC: Average annual percent change; \*: The AAPC is significantly different from zero at p=0.05.

CANCER PLANS AND CANC	ER REGISTRATION <sup>7</sup>
National integrated NCD policy, strategy or action plan	
Is there a national integrated NCD policy, strategy or action plan?	Under development
Is cancer included in the overall NCD plan?	N/A
First year of implementation	N/A
Cancer policy, strategy or action plan	
Is there a cancer policy, strategy or action plan?	Yes
First year of implementation	2009
Cancer registry	
Is there a cancer registry?	Yes
Scope (national vs. subnational)?	National
Type of registry (population vs. hospital based)?	Population based
Last year with available data	2009

CANCER PRIMARY PREVENTION POLICIES		
Tobacco control <sup>2</sup>		
Smoke free environments?	Three to five types of public spaces completely smoke-free	
Raised taxes on tobacco?	Taxes are 75% of the final price	
Health warning labels about the dangers of tobacco?	Medium size warning lacking one or more appropriate features or large warning lacking four or more appropriate features	
Bans on tobacco advertising, promotion and sponsorship?	Complete lack of ban, or ban does not cover national television, radio and print media	
Overweight and obesity prevention and control <sup>7</sup>		
Is there a policy, strategy or action plan for reducing overweight/obesity? (First year of implementation)	Yes (2008)	
Harmful use of alcohol prevention and control <sup>7</sup>		
Is there a policy, strategy or action plan for reducing harmful use of alcohol? (First year of implementation)	Yes (2002)	
HPV vaccination in national immunization program? <sup>8</sup>	No	
Year of introduction/target age group/delivery strategy	N/A	
Estimated 3-dose coverage (calendar year)	N/A	
HBV vaccination in national immunization program? <sup>8</sup>	Yes	
Year of introduction/target age group	1990/newborn-2m-4m-6m	
Estimated 3-dose coverage (2012)	100%*	

Note: \*Reported coverage >100%.

CANCER SCREENING		
Cervical cancer		
Guidelines <sup>9</sup>		
Are there cervical cancer screening guidelines available?  Yes		
Guideline recommendations (tests/age groups/frequency)	Pap test/25-64 years of age/every 3 years	
Availability and coverage of screening services	·	
Cervical cytology <sup>7</sup>	Generally available in the public sector	
Visual inspection with acetic acid <sup>7</sup>	Generally <u>not</u> available in the public sector	
Screening coverage <sup>9</sup>	70% of target population (2010)	

CANO	CER SCREENING
Breast cancer	
Guidelines <sup>10</sup>	
Are there breast cancer screening guidelines available?	Yes
Guideline recommendations (tests/age groups/frequency)	CBE/women aged 30 years and older Mammography/50-64 years of age/every 3 years
Availability and coverage of screening services	
Clinical breast examination <sup>7</sup>	Generally available in the public sector
Mammography <sup>7</sup>	Generally available in the public sector
Screening coverage	
Colorectal cancer	
Guidelines	
Are there colorectal cancer screening guidelines available?	
Guideline recommendations (tests/age groups/frequency)	
Availability and coverage of screening services	
Fecal occult blood test or fecal immunological test <sup>7</sup>	Generally available in the public sector
Exam or colonoscopy <sup>7</sup>	Generally available in the public sector
Screening coverage	

CANC	ER TREATMEI	NT AND PALLIATIVE CARE		
Radiotherapy <sup>11</sup>		Oral morphine <sup>7</sup>		
Availability of services in the public health sector? <sup>7</sup>	Generally available	Availability in the nublic health sector?	erally available	
Total energy teletherapy units/million inhabitants	1.2	Covered by health insurance or publically funded? No		
Total radiotherapy centers	9	Appears in the national list of essential medicines? No		
Radiation oncologists	38	Opioid consumption <sup>12</sup>		
Medical physicists	29	Total morphine equivalence, per capita 2.30		
Chemotherapy <sup>7</sup>	*	Community/home care <sup>7</sup>	,	
Availability of services in the public health sector?	Generally available		erally lable	

 $Notes: ...: Information \ not \ available; \ N/A: \ Not \ applicable; \ m: \ months; \ CBE: \ Clinical \ breast \ examination.$ 

## Sources:

- (1) PAHO/WHO. Non communicable Diseases in the Americas: Basic Health Indicators 2011. Washington D.C, USA, 2011.
- (2) WHO Report on the Global Tobacco Epidemic, 2013, retrieved August 28, 2013 from http://www.who.int/tobacco
- (3) PAHO/WHO. Tobacco Control Report for the Region of the Americas, 2013. Washington D.C, USA, 2013.
- (4) WHO. Global Information System on Alcohol and Health, retrieved August 28,2013, from <a href="http://bit.ly/17zhuqz">http://bit.ly/17zhuqz</a>.
- $\textbf{(5)} \ \mathsf{ICO.} \ \mathsf{Information} \ \mathsf{Center} \ \mathsf{on} \ \mathsf{HPV} \ \mathsf{and} \ \mathsf{Cancer}, \ \mathsf{retrieved} \ \mathsf{August} \ \mathsf{28, 2013, from} \ \underline{\mathsf{http://www.hpvcentre.net/}} \ .$
- (6) PAHO/WHO Mortality Database, 2012.
- (7) PAHO/WHO Survey on National Capacity for the Prevention and Control of Non-communicable Diseases, 2013.
- (8) PAHO/WHO Comprehensive Family Immunization Unit. Immunization Country Profiles, retrieved August 28, 2013, from <a href="http://bit.ly/1dn4Td3">http://bit.ly/1dn4Td3</a>; Immunization Reported Coverage in the Americas, by vaccine, retrieved August 28, 2013 from <a href="http://bit.ly/1dn59ZK">http://bit.ly/1dn59ZK</a>.
- (9) Network of National Cancer Institutes of the South American Union (RINC/UNASUR). Informe preliminar reducido sobre la situación del control del cáncer de cuello uterino en 8 países de Latinoamérica. 2012
- (10) Goss et al. Planning cancer control in Latin America and the Caribbean. Lancet Oncol 2013; 14:391-436.
- (11) WHO/IAEA Directory of Radiotherapy Centers (DIRAC) Database, retrieved August 28, 2013 from http://www-naweb.iaea.org/nahu/dirac/.
- (12) University of Wisconsin. WHO Collaborating Centre for Pain Policy and Palliative Care, Opioid Consumption Database 2010, retrieved August 28, 2013, from <a href="http://www.painpolicy.wisc.edu/countryprofiles/amro">http://www.painpolicy.wisc.edu/countryprofiles/amro</a>.