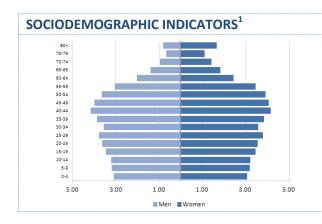
## **BARBADOS**



Total population: 286,700

Average annual deaths: 2,400

Life expectancy at birth (years):

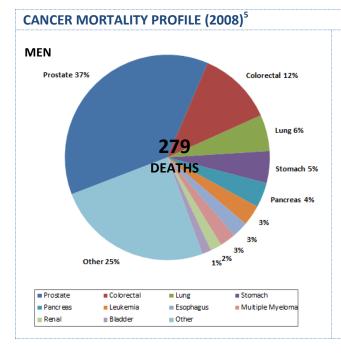
Total: 74 Male: 72 Female: 77

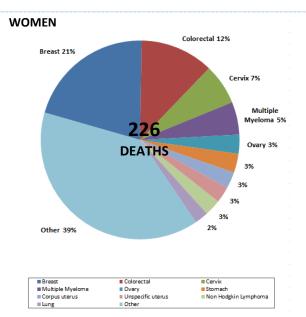
Adult literacy rate: ...

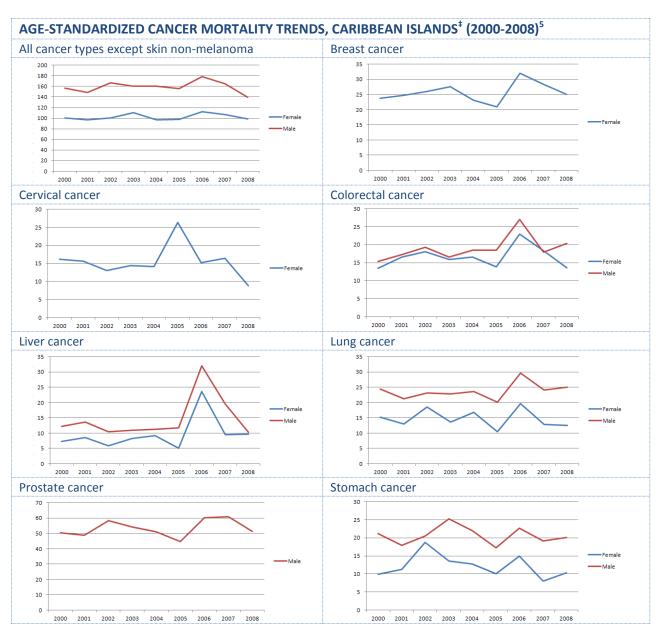
Gross national income US\$ per capita: 18,850

RISK FACTORS			
Prevalence of:	Total (%)	Male (%)	Female (%)
Current tobacco smokers among adults <sup>2,a</sup>	7.0	13.0	2.0
Current use of any tobacco product among youth <sup>2</sup>	28.6	34.5	23.2
Fruit and vegetable intake in adults <sup>1,b</sup>	4.6	3.4	5.7
Alcohol consumers, past 12 months <sup>3</sup>	40.9	54.9	28.3
Low physical activity in adults <sup>1,c</sup>	51.3	42.5	59.0
Obesity among adults (BMI ≥30) <sup>1</sup>	28.5	20.3	35.5
HPV prevalence (women with normal cytology) <sup>4</sup>			

Notes: a: age-standardized prevalence of tobacco smoking in adults (15 years+), 2011; b: % who eat 5 or more servings of fruit and vegetables per day; c: % who are physically active for <600 met minutes; BMI: Body Mass Index; HPV: Human Papillomavirus.







Cancer type	Sex	Number of deaths (2008)	ASMR (2008)	AAPC	
All cancer types	Male	1,756	139.49	-0.07	
	Female	1,452	98.93	0.57	
Breast cancer		286	25.05	1.27	
Cervical cancer		78	8.81	-2.26	
Colorectal cancer	Male	160	20.33	3.40	
	Female	137	13.64	1.19	
Liver cancer	Male	51	10.23	4.59	
	Female	39	9.69	6.32	
<b>y</b>	Male	178	25.11	1.44	
	Female	90	12.51	-1.58	
Prostate cancer		556	51.35	1.00	
Stomach cancer	Male	107	20.05	-0.33	
	Female	81	10.37	-2.63	

Notes: ‡: For this analysis, Caribbean Islands include those countries with very small numbers of annual cancer deaths and which required grouping together to enable trend analysis: Anguilla, Antigua and Barbuda, Aruba, Bahamas, Barbados, Bermuda, Cayman Islands, Dominica, French Guyana, Grenada, Guadalupe, Martinique, Montserrat, Saint Kitts and Nevis, Saint Vincent and the Grenadines, Saint Lucia, Turks and Caicos Islands, Virgin Islands (UK) and Virgin Islands (USA); ASMR: Age-standardized mortality rate; AAPC: Average annual percent change; \*: The AAPC is significantly different from zero at p=0.05.

CANCER PLANS AND CANCE	ER REGISTRATION <sup>6</sup>
National integrated NCD policy, strategy or action plan	
Is there a national integrated NCD policy, strategy or action plan?	Yes
Is cancer included in the overall NCD plan?	Yes
First year of implementation	2009
Cancer policy, strategy or action plan	
Is there a cancer policy, strategy or action plan?	No
First year of implementation	N/A
Cancer registry	
Is there a cancer registry?	Yes
Scope (national vs. subnational)?	National
Type of registry (population vs. hospital based)?	Population based
Last year with available data	2012

CANCER PRIMARY PREVENTION POLICIES			
Tobacco control <sup>2</sup>			
Smoke free environments?	All public spaces are completely smoke free		
Raised taxes on tobacco?	Taxes are 49% of the final price		
Health warning labels about the dangers of tobacco?	No warnings or small warnings		
Bans on tobacco advertising, promotion and sponsorship?	Complete absence of ban, or ban does not cover national television, radio and print media		
Overweight and obesity prevention and control <sup>6</sup>			
Is there a policy, strategy or action plan for reducing overweight/obesity? (First year of implementation)	Yes (2009)		
Harmful use of alcohol prevention and control <sup>6</sup>			
Is there a policy, strategy or action plan for reducing harmful use of alcohol? (First year of implementation)	No		
HPV vaccination in national immunization program? <sup>7</sup>	No		
Year of introduction/target age group/delivery strategy	N/A		
Estimated 3-dose coverage (calendar year)	N/A		
HBV vaccination in national immunization program? <sup>7</sup>	Yes		
Year of introduction/target age group	2000/2m-4m-6m		
Estimated 3-dose coverage (2012)	87%		

CANCER SCREENING		
Cervical cancer		
Guidelines		
Are there cervical cancer screening guidelines available?		
Guideline recommendations (tests/age groups/frequency)		
Availability and coverage of screening services		
Cervical cytology <sup>6</sup>	Generally available in the public and the private sectors	
Visual inspection with acetic acid <sup>6</sup>	Generally available in the public and the private sectors	
Screening coverage		

CANCER SCREENING		
Breast cancer		
Guidelines		
Are there breast cancer screening guidelines available?		
Guideline recommendations (tests/age groups/frequency)	<b></b>	
Availability and coverage of screening services		
Clinical breast examination <sup>6</sup>	Generally available in the public and the private sectors	
Mammography <sup>6</sup>	Generally available in the public and the private sectors	
Screening coverage		
Colorectal cancer		
Guidelines		
Are there colorectal cancer screening guidelines available?		
Guideline recommendations (tests/age groups/frequency)		
Availability and coverage of screening services		
Fecal occult blood test or fecal immunological test <sup>6</sup>	Generally available in the public and the private sectors	
Exam or colonoscopy <sup>6</sup>	Generally available in the public and the private sectors	
Screening coverage		

CANC	ER TREATMEI	NT AND PALLIATIVE CARE		
Radiotherapy <sup>8</sup>		Oral morphine <sup>6</sup>		
Availability of services in the public health sector? <sup>6</sup>	Generally available	Availability in the public health sector?	Generally available	
Total energy teletherapy units/million inhabitants	3.5	Covered by health insurance or publically funded?	Yes	
Total radiotherapy centers	1	Appears in the national list of essential medicines?	Yes	
Radiation oncologists	1	Opioid consumption <sup>9</sup>		
Medical physicists	1	Total morphine equivalence, per capita	•••	
Chemotherapy <sup>6</sup>		Community/home care <sup>6</sup>		
Availability of services in the public health sector?	Generally available	Are community/home care services available in the public sector for people with advanced stages of NCDs?	Generally available	

 $\label{eq:Notes:matter} \textbf{Notes:} \dots \\ \textbf{:} \text{Information not available; N/A: Not applicable; m: months.}$ 

## Sources:

- (1) PAHO/WHO. Non communicable Diseases in the Americas: Basic Health Indicators 2011. Washington D.C, USA, 2011.
- (2) PAHO/WHO. Tobacco Control Report for the Region of the Americas, 2013. Washington D.C, USA, 2013.
- (3) WHO. Global Information System on Alcohol and Health, retrieved August 28,2013, from <a href="http://bit.ly/17zhuqZ">http://bit.ly/17zhuqZ</a>.
- (4) ICO. Information Center on HPV and Cancer, retrieved August 28, 2013, from <a href="http://www.hpvcentre.net/">http://www.hpvcentre.net/</a>.
- (5) PAHO/WHO Mortality Database, 2012.
- (6) PAHO/WHO Survey on National Capacity for the Prevention and Control of Non-communicable Diseases, 2013.
- (7) PAHO/WHO Comprehensive Family Immunization Unit. Immunization Country Profiles, retrieved August 28, 2013, from <a href="http://bit.ly/1dn4Td3">http://bit.ly/1dn4Td3</a>; Immunization Reported Coverage in the Americas, by vaccine, retrieved August 28, 2013 from <a href="http://bit.ly/1dn59ZK">http://bit.ly/1dn59ZK</a>.
- (8) WHO/IAEA Directory of Radiotherapy Centers (DIRAC) Database, retrieved August 28, 2013 from <a href="http://www-naweb.iaea.org/nahu/dirac/">http://www-naweb.iaea.org/nahu/dirac/</a>.
- (9) University of Wisconsin. WHO Collaborating Centre for Pain Policy and Palliative Care, Opioid Consumption Database 2010, retrieved August 28, 2013, from <a href="http://www.painpolicy.wisc.edu/countryprofiles/amro">http://www.painpolicy.wisc.edu/countryprofiles/amro</a>.