

Item 5.3: PASB Management Information System



Item 5.3. PASB Management Information System (PMIS) Overview

- PMIS went live as scheduled on 1 January 2016.
- Components that were not Go-Live critical were scheduled for completion in 2016.
- \$5.1 million of total project budget of \$22.5 million will be expended in 2016 to support full completion of PMIS.





Q top suppliers





Time





Team Time Off



workday.








Expenses



Benefits





Payslip



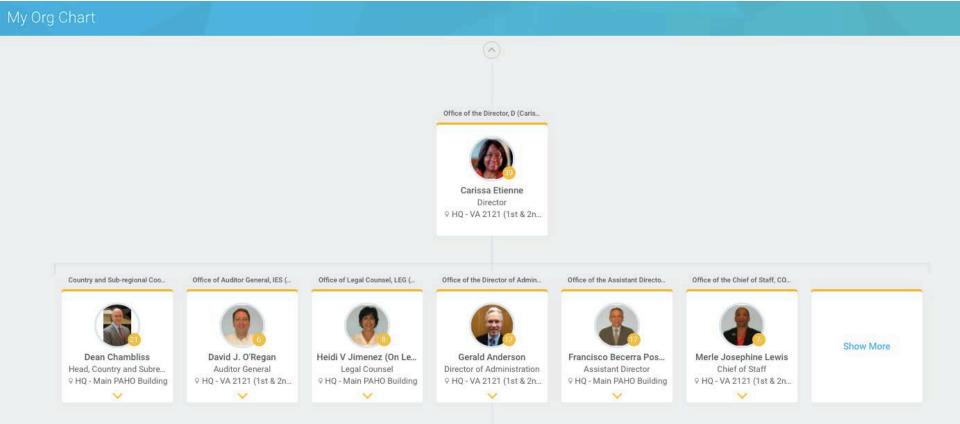
Favorites



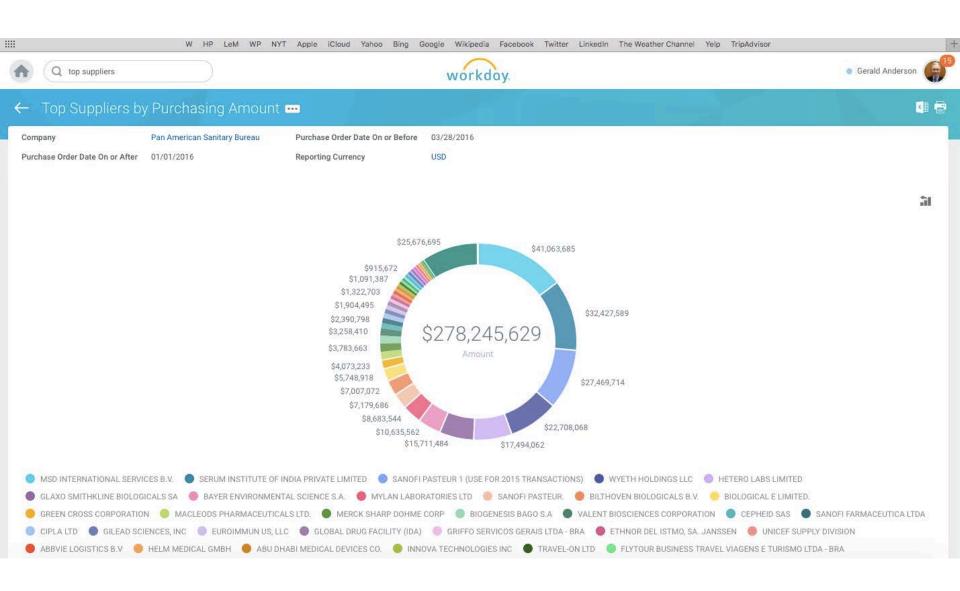
Talent



PASB Management Information System















52 items

Supplier	Amount
MSD INTERNATIONAL SERVICES B.V.	\$41,063,685
SERUM INSTITUTE OF INDIA PRIVATE LIMITED	\$32,427,589
SANOFI PASTEUR 1 (USE FOR 2015 TRANSACTIONS)	\$27,469,714
WYETH HOLDINGS LLC	\$22,708,068
HETERO LABS LIMITED	\$17,494,062
GLAXO SMITHKLINE BIOLOGICALS SA	\$15,711,484
BAYER ENVIRONMENTAL SCIENCE S.A.	\$10,635,562
MYLAN LABORATORIES LTD	\$8,683,544
SANOFI PASTEUR.	\$7,179,686
BILTHOVEN BIOLOGICALS B.V.	\$7,007,072
BIOLOGICAL E LIMITED.	\$5,748,918
GREEN CROSS CORPORATION	\$4,073,233
MACLEODS PHARMACEUTICALS LTD.	\$3,817,670
MERCK SHARP DOHME CORP	\$3,783,663
BIOGENESIS BAGO S.A	\$3,625,874
VALENT BIOSCIENCES CORPORATION	\$3,258,410
CEPHEID SAS	\$2,400,395



Item 5.3. PASB Management Information System (PMIS) PMIS Governance

- PMIS Governance was launched in January 2016, with the establishment of the PMIS Advisory Committee.
- Technical areas, enabling areas, and country offices participate in the the Advisory Committee, to ensure that user needs are met at all levels of the Organization.
- The PMIS Post-Go-Live Center (PGLC) was launched to provide integrated support to ensure that technical cooperation proceeds smoothly in the new PMIS.



Item 5.3. PASB Management Information System (PMIS) 2016 Project Activities

- Stabilize and manage daily PMIS operations (Information Technology Department)
- Implement PMIS Recruitment Module and other system components identified for completion in 2016 (PMIS Project Team)



PMIS Budget Implementation 2014/2015

(expressed in US\$ millions)

	Expended	<u>Budget</u>	Under/(Over)
Pre-Implementation Cost	1.8	1.8	-
ERP Implementation	7.6	8.0	0.4
Change Mgmt, Training Plan, Project Mngr	2.8	2.9	0.1
Tidemark, Cash Mgmt, In-Tend	0.7	1.1	0.4
Staffing (Backfill)	1.2	3.5	2.3
Travel, Reporting, Interfaces, Data Conversion	1.9	3.3	1.4
Subtotal Prior to Change Orders	16.0	20.6	4.6
Contingency & Change Orders	1.4	1.9	0.5
Grand Total	17.4	22.5	5.1



Budget for Project Components Scheduled for 2016 (expressed in US\$ millions)

		F unding
	Forecast	Funding
PMIS Team	1.3	
Project Component Activities	3.1	
Recruitment Module Integrator	0.9	
Reports	0.3	
Total Estimated Costs	5.6	
Directing Council approved funding for		
recruitment (Human Resources Strategy)		0.5
2014/2015 Ending Balance		5.1
Total Funding		5.6



Questions?

