


## Adolescent and Youth Health - 2017 Country Profile

### **GUATEMALA**



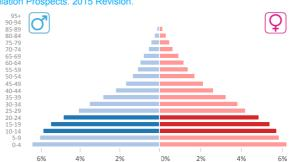
**POPULATION** MALE FEMALE TOTAL

Source: United Nations Population Division: World Population Prospects. 2015 Revision



Age	Male	Female	Total
20-24	814,502	810,181	1,624,683
15-19	921,906	900,963	1,822,869
10-14	981,777	950,038	1,931,815
10-24	2,718,185	2,661,182	5,379,367

Adolescents and Youth, percentage of total population: 32%



#### **ECONOMIC DEVELOPMENT**

#### **EDUCATION PARTICIPATION**

Source: World Development Indicators (WDIs), The World Bank, 2016.

GDP per capita, PPP (current international \$) GDP growth (annual %)

**131.777.1** (2016) **3.1** (2016) Net enrollment rate, secondary (%)

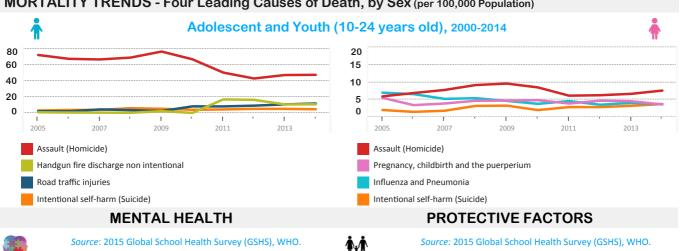


#### MORTALITY RATES - Four Leading Causes of Death, by Age Group and Sex (per 100,000 Population)

Source: PAHO Regional Mortality Database, Pan American Health Organization (PAHO/WHO), 2016 Edition. Country latest mortality data available as of 2014.



#### MORTALITY TRENDS - Four Leading Causes of Death, by Sex (per 100,000 Population)



Students who actually Percentage of students classes or school without attempted suicide one or more times during the past who did not have any close permission 1+ of the past 30 days

Students who missed Students whose parents

really usually knew what they do with free time the past 30 days

Students whose parents usually understood their problems and worries the past 30 days

100% **19.9** 16.3 11.5 12.6 6.1 6.4

12 months

No Data **Available** 

Percentage of students

who ever seriously

considered attempting

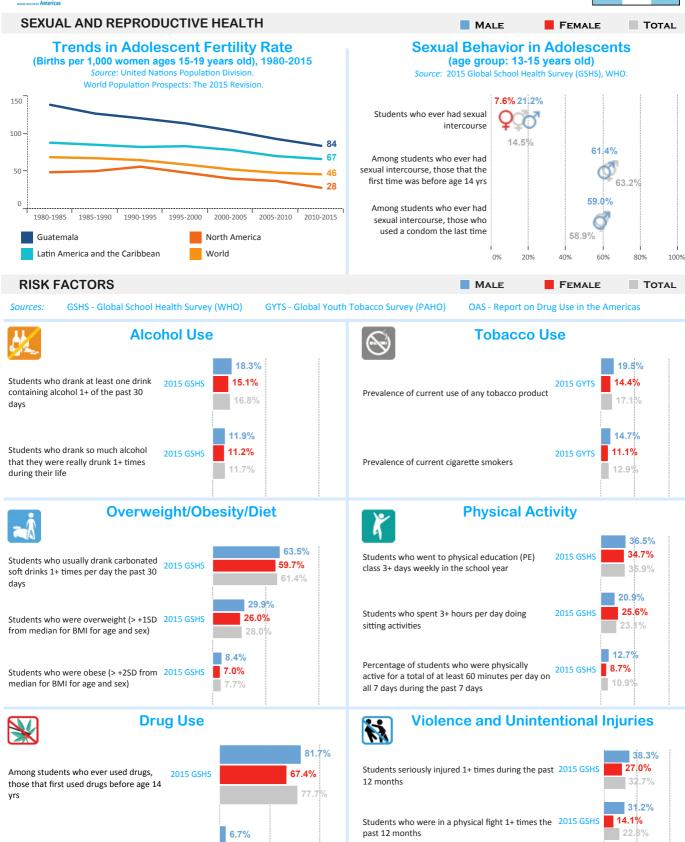
suicide during the past 12

months



# Adolescent and Youth Health - 2017 Country Profile **GUATEMALA**





Students who used marijuana 1+ times

during their life

2015 GSHS

2.9%

5.1%

26.0%

19.6%

22.8%

Students who were bullied 1+ days during the past 2015 GSHS