



REGIONAL OFFICE FOR THE Americas

Webminar

- Recommendations:
- Please turn off your microphone.
- There will be 40 minutes of presentation and 1 hour of questions and answers.
- Questions should be in writing, through the Chat or by email to: Infectioncontrol@paho.org
- The presentation will be available on the PAHO website in 48 hours.

Spanish: http://bit.ly/2kszm4m English: http://bit.ly/2kP8wo4



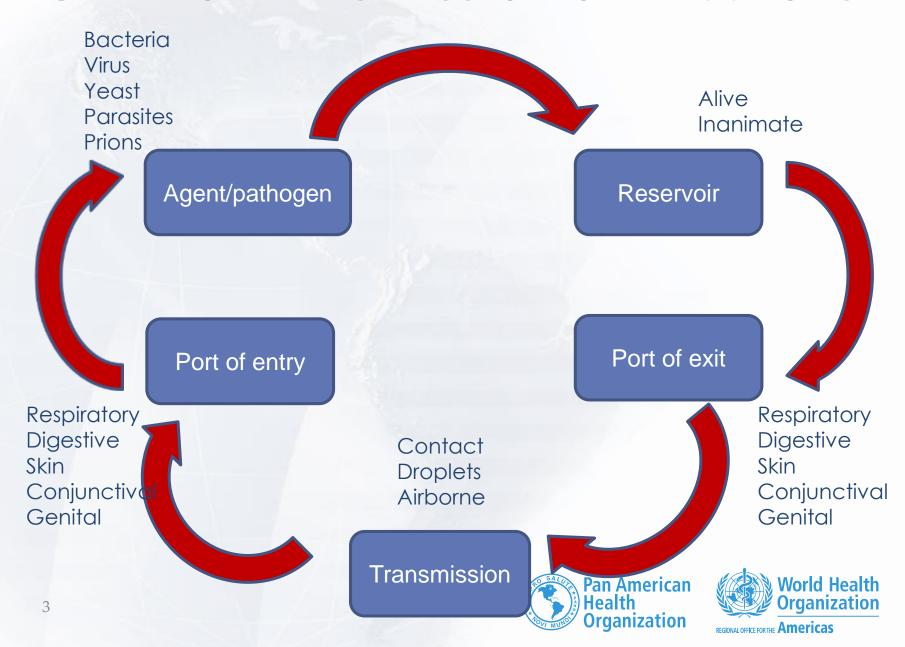


Standard precautions and Transmission based precautions

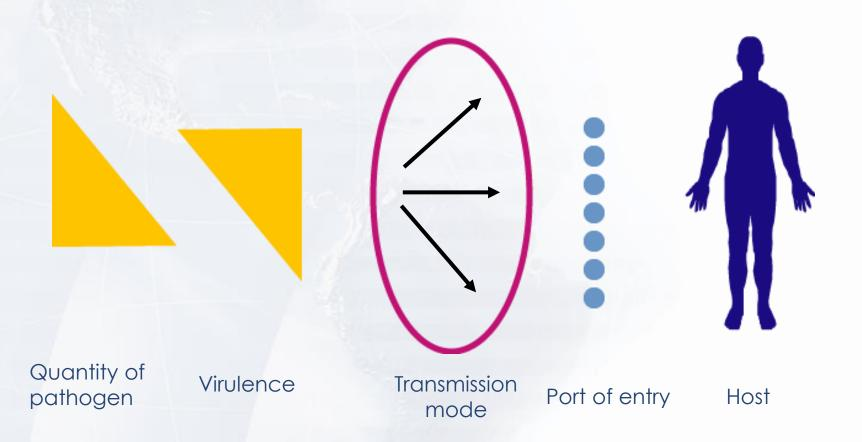




Chain of transmission of infections



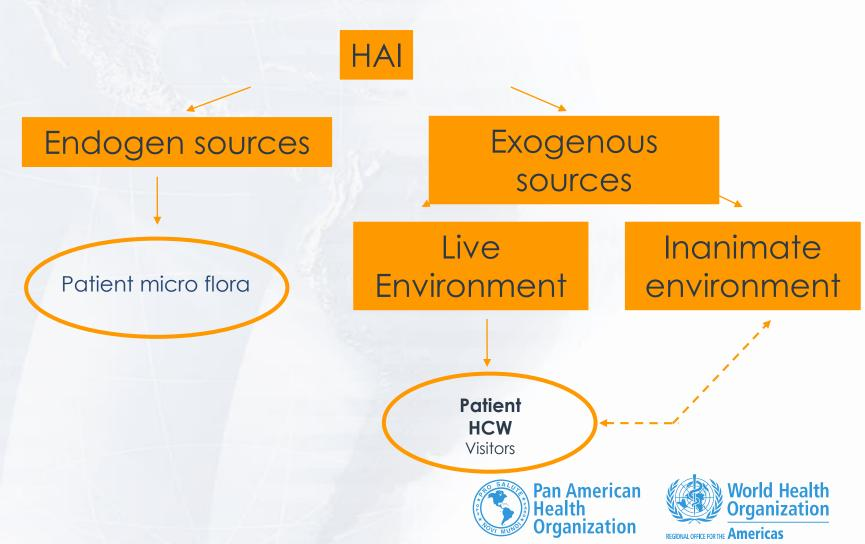
Chain of transmission of infections







Sources of Infections Associated with Health Care



Standard Precautions

They must be applied to ALL patients who require health care, by ALL health workers in ALL health settings:

 Are general measures aimed at minimizing the spread of infection and avoid direct contact with blood, body fluids, secretions or non-intact skin of patients





From where it has arise?



1920

Middle 60s to ends 70s

1981

- PCP in previously healthy homosexuals in L.A.
- Kaposi's sarcoma in N.Y.

1982 CDC

- June GRID
- Hemophilic and Haitian
- September AIDS

1983

First group of precaution recommendations





Development of the SP

1983 "Guideline for Isolation Precautions in Hospitals" published by CDC

- Section entitled "Blood and Body Fluid Precautions."
- The recommendations in this section warned on precautions to take with blood and bodily fluids in patients with a known or suspected condition of transmission pathogen infection by blood way

1987 "Recommendations for Prevention of HIV Transmission in Health-Care Settings"

 Recommended that the precautions with blood or bodily fluids were applied in way consisting of all the patients without considering their infection transport condition in the bloodstream

1996 "Guidelines for Isolation Precautions in Hospitals"

Incorporates the concept of Standard Precautions

2007 "Guideline for Isolation Precautions: Preventing Transmission of Infectious Agents in Healthcare Settings"

- Reaffirms the Standard Precautions as basis in order to prevent infection transmission
- Reaffirms importance of implementing Precautions based on the mode of transmission
- Incorporates Respiratory Hygiene in the Standard Precautions (`SARS`-CoV)



What does standard precaution include?

- Hand hygiene
- Use of gloves, masks, apron, and protection of the face depending on the exposure that can be foreseen.
- Use of gloves to handle the teams used by the patient
- Cleaning, disinfection, and appropriate sterilization of the medical devices before reuse in another
 Pan American World Health
 Pan American Health

What does standard precaution include?

- Respiratory label and of the cough
- Safe practices of injection
- Use of mask for insertion of catheter or injection of material in epidural or rachidial opportunities via lumbar puncture (e.j., myelogram or rachidial or epidural anesthesia).



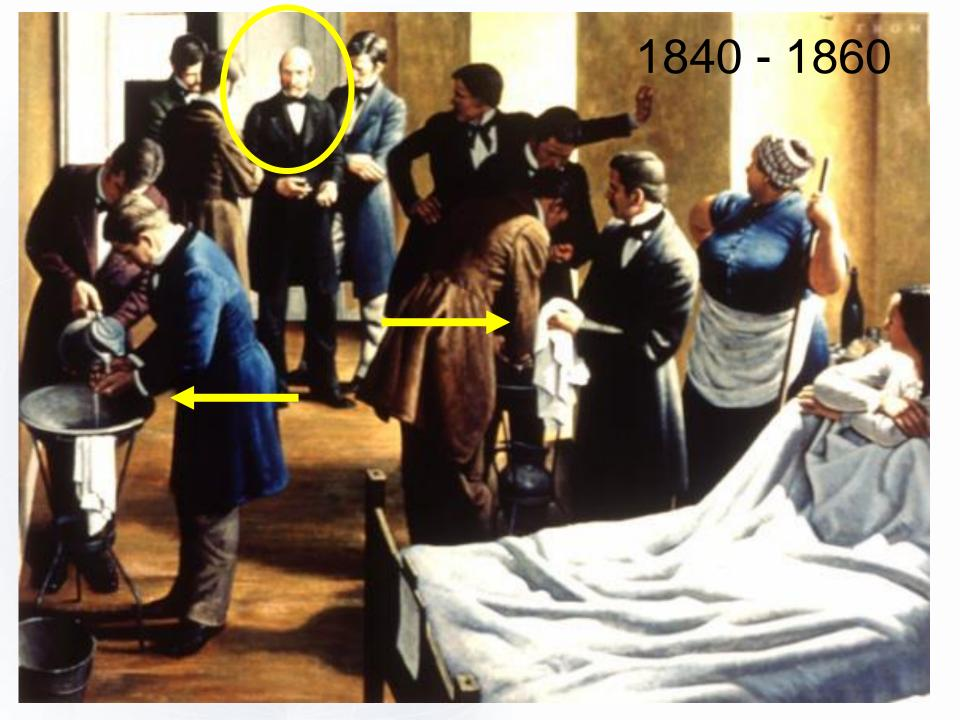












Results: Overall compliance as per WHO Guidelines Was 78%. Nurses had go 50%. Allied staff adherence tate of 63%. Allied staff adherence tate of 63%. Overall compliance as per WHO Guidelines was 78%. Nurses had 86.5%.

an adherence rate of 63%; allied staff adherence Gao. hafore nations contact vareus Gao. after nations contact vareus. an adherence rate of 63%, allied statt adherence 63% before contact versus 63% before was 93% after patient contact nrocedures was Nurseed compliance herore accentic nrocedures was national contact national con Compliance was patient contact versus 63% before was was aware of the facts via Disease aware of the facts via O2% ctaff was aware of the facts via O2% ctaff w Patient contact. Nurses'compliance before aseptic procedures was Diseases the facts viz. Diseases aware of the facts viz. Of health lowest at 39%. Staff was aware of HH reduction of health ideal duration of HH reduction of health prevented by hand waching ideal duration of HH reduction of health prevented by hand waching ideal duration of HH reduction of health prevented by hand waching ideal duration of HH reduction of health prevented by hand waching ideal duration of HH reduction of health prevented by hand waching ideal duration of health prevented by health prevented lowest at 39%. 92% staff was aware of the facts viz. Diseases of the facts viz. of health eduction of health reduction of HH, reduction of HH, reduction of El 70% del neal law al law al law are associated infections.

•El 70% del personal de salud que conforma la muestra no cumple con la adherencia al lavado de manos (práctica tan necesaria para evitar las infecciones intrahospitalarias).

•Los profesionales de sexo femenino presentan una mayor adherencia al lavado de manos entre adecuado y regular de 19,30%, en comparación con los profesionales de la salud de sexo masculino que arrojó una adherencia de 10,20%.

•Se observó una mayor adherencia al lavado de manos en el turno de día (23,9%) en comparación con el turno de noche (5,7%) de dicha adherencia.

•Son los servicios de gineco-obstetricia y neonatología los que presentaron una mayor adherencia en comparación del resto de servicios.

•De acuerdo a la profesión del personal de salud, los médicos y enfermeros tuvieron una mayor adherencia al lavado de manos que los obstetras y técnicos de enfermería.

•Según los momentos del lavado de manos propuestos por la OMS, los momentos 1 y 4 son a los que más se adhieren el personal de salud.

Resultados: . Los modelos de conducta: Las enfermeras y los estudiantes de medicina mencionan la presencia de modelos de conducta negativos, es decir, enfermeras o médicos que no cumplen con la higiene de manos. Como razones de Su propio incumplimiento además, mencionan explícitamente que no pueden su propio incumpimiento agemas, mencionan expircuamente que no pueden de monta las mandas. Los mádicos tombién manaisman la magaidad de modelos durante las rondas. Los médicos también mencionan la necesidad de modelos positivos. En todos los grupos, surgió un debate sobre la cultura en el hospital, en el positivos. En todos los grupos, surgio un debate sobre la cultura en el nospital, en el que se acepta que los médicos, en particular a los seniors staff, desviarse de una serie de normas y directrices, y su importancia como la razón para la falta de cumplimiento. Todos los participantes acordaron que la creación de una norma social cumpumiento. 1 odos 10s parucipantes acordaron que la creación de una norma social sería importante. para mejorar el cumplimiento de la higiene de manos. En las barreras para el para mejorar el cumpilmiento de la nigiene de manos. En las varreras para el cumplimiento de esta práctica, los participantes mencionan principalmente la falta de manos. La falta de tiampo y disponibilidad y fácil acceso a insumos para la higiene de manos, la falta de tiempo y el olvido. Los médicos informaron que la escasez de investigación basada en la evidencia que apoya el papel de la higiene de las manos en la prevención de las infecciones nosocomiales es un barrera para el cumplimiento de esta práctica.





It is the infection prevention measure that in isolation has greater impact.



- Before and after direct care of a patient
- Essential in all types of insulation measures

It should be done routinely:

- Immediately after the withdrawal of the EPP
- Between patient contacts
- Includes thorough handwashing with soap and water or use of an alcohol-based hand solution





 A)Soap: Detergent products with the property of removing organic matter, stains and other organic substances from the hands.

• B) Alcohol: are germicidal and have immediate

action time.





Personal protective equipment

Articles and elements of clothing that can be used by the health workers in way only one or combination, in order to create a barrier between the patient, the environment or an object

- Gloves
- Apron or gown and shirt-front
- Protection mucous nasal and pharyngeal and conjunctive
- Disposable surgical mask
- Respirator with particle filter (N95, FFP2 or equivalent)
- Eyeglasses or facial shield





Gloves

Function: impede the contact of the skin of the hands with contaminated sources and avoid that the hands can be colonized with the microbial flora of patients.





Gloves

Always carry out hygiene of hand prior to the position of gloves and immediately after its retirement. Its use does not replace the hand hygiene in any situation.

The gloves should always be changed between the attention of a patient to another one.

Use gloves only when it is indicated its use.

The gloves should always be put on the fist of the gown, in case of use of this with long sleeves.

When the attention of a patient requires intervention in different corporal areas with different risk of contamination, it is necessary to change gloves.

Pan American

Gown or apron

Function: Prevent that the personnel that uses it contaminates its clothes during procedures with splatter risk of blood or other bodily fluids





Gown

Should cover the health workers that use it from the neck up to the knees and the arms up to the fists with closing system in the back





Apron

- Place over the gown, by the anterior face of the body covering with neck to knees to the operator.
- Of waterproof material to use in procedures that are foreseen there can generate important volumes of blood or bodily fluids.





Protector mucous nasal and pharyngeal

Masks

- Disposable surgical
- Used to cover nose and mouth of the health workers without being occlusive
- They should be replaced whenever they are visibly humidified by the possibility that its effect of protective barrier diminishes.

Respirator with particle filter (N95, FFP2)

- With elements that filter the air that diminish the aspiration of particles
- Requires occlusive facial adjustment
- Requires training prior to its use





Protector conjunctive

Eyeglasses

- Occlusive eye coverage in all their contour
- Is not replaceable by optic glasses

Facial shield

- Can replace eyeglasses and mask
- Gives involved cross coverage of the whole face
- Covers directly to chin





Additional Precautions: Contact

Basic principles

- HAND HYGIENE
- USE OF THE PERSONAL PROTECTIVE EQUIPMENT





Safe Injection

- Use of syringes and needles:
- Sterilized and single use for each patient and for each use.
- Avoid contamination of equipment and medications used. Do not use one dose medication such as multidose







World Health Organization

Photos: REVISED INJECTION SAFETY ASSESSMENT TOOL (FOOL GOOD REVISED). WHICH Americas

Safe Injection

 Use of safe boxes for the disposal of syringes and needles





Environmental cleaning and disinfection

- Cleaning and disinfection are important because infectious agents can survive in the environment for variable periods of time (from hours to days)
- Cleaning can be done with water and neutral detergents and should always precede disinfection





Environmental cleaning and disinfection

- Environmental surface contamination can be reduced by using a standard hospital disinfectant (eg alcohol (70%) and chlorinated solution).
- The use of disinfectants may depend on local regulations or product availability.
- All persons who clear spills of secretions or body fluids should use a suitable PPE.





Products used for cleaning and disinfection in health services

Cleaning and disinfection products	Use indication	Indication
Water	Cleaning and dirty remotion	Wet sweep and dust removal
Water and soap		Rub soap or detergent on the surface
Water		Rinse and dry
Alcohol 70%	Disinfection of equipment and surfaces	Friction on surface to be disinfected
Composts phenols	Disinfection of equipment and surfaces	Immersion or friction after cleaning Rinse and dry
Quaternary ammonium	Disinfection of equipment and surfaces	Immersion or friction after cleaning Rinse and dry
Active chlorine releasing compounds	Disinfection of non-metallic surfaces and surfaces with organic material	Immersion or friction after cleaning Rinse and dry
Oxidants (hydrogen peroxide)	Disinfection of surfaces	Immersion or friction after cleaning Rinse and dry

Pan American World Health

Adaptad from: Limpieza y desinfección de superficies hospitalarias (2010). Available at: http://www.msp.gub.uy/sites/default/files/Limpiezahospitaldic2010.pdf

Additional Precautions Contact Drops Aerosols





These precautions are defined according to the routes of transmission of known infections which include:

- Per contact
- By droplets and
- By air

They are add to the standard precautions applicable to every patient.

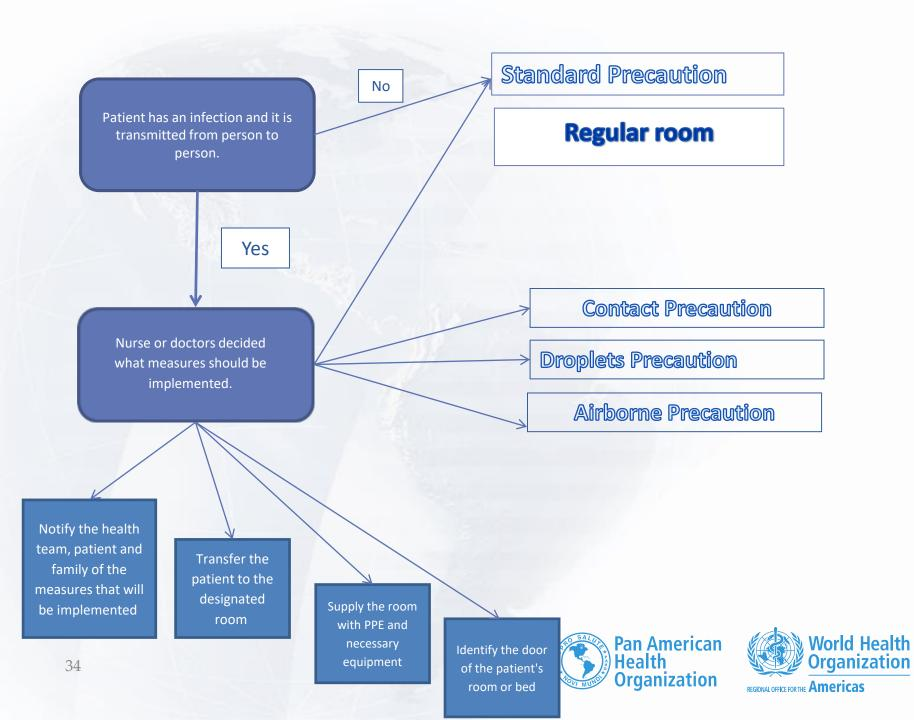




- Additional precautions apply only to those patients in whom there is a suspicion or confirmation of a particular infection, especially if it is in an infecting period, or colonization.
- The measures to be incorporated will be different according to the route of transmission that the infection has.







Additional Precautions: Contact

Applies to patients infected with:

- Acinetobacter spp., Clostridium difficile, Enterococcus spp. (Including vancomycin resistant strains),
- Pseudomonas aeruginosa, Klebsiella spp.,
 Staphylococcus aureus (includes strains resistant to methicillin),
- Norovirus, respiratory syncytial virus, rotavirus,
- Gram negative bacilli and sensitive or antimicrobial resistant enterobacteria (eg, ESBL producers or carbapenemases).





Additional precautions: Contact

It is the most frequent form of transmission that can be:

- Direct infection passes of the reservoir to the susceptible person, without mediating additional elements in the transmission.
- Indirect infection is transferred through an intermediary that can be of the environment (inanimate), health workers or another patient (animated).





Additional precautions: Contact

Location of the patient

- Preferred individual room
- If is not possible and is more than one infected patient to carry out isolation in cohort
- If concerns only of an infected patient and is not available individual room
- Share room with uninfected patients placing it in order to generate a condition of separation adequate within the room (never among other patients; in extremes)
- Never share with patients with compromised immune systems or with invasive procedures





Additional precautions: Contact

Type of PPE to use and measures to fulfill

- Disposable latex gloves (or vinyl) Hygiene of hands prior to position and after retirement
- Gown of individual use. If there are not available disposable gowns, to use of textile and maintain within the room for exclusive use in the attention of a single patient up to its discharge. Change and daily washing.
- Eyeglasses and shirt-front in light of possibility of splatters by bodily fluids





Additional Precautions: Droplets

Apply for patients undergoing infectious disease by:

- Influenza
- Meningococcal meningitis
- Pertussis (B. pertussis)
- Adenovirus
- Rubella
- Mumps
- Coronavirus (SARS; MERS) / (air)





Additional Precautions: Droplets

Location of the patient

- Preferably in individual room
- If is not possible and is more than one infected patient to carry out isolation in cohort
- If concerns only of an infected patient and is not available individual room
- Share room with uninfected patients placing it with a condition of separation adequate within the room. Prevent to always maintain at least one meter of distance between beds.
- Never share room with patients with compromised immune systems or with invasive procedures





Additional precautions: Droplets

Conditions of the room

- Installations necessary for fulfilling standard precautions
- Consider a space where to maintain the PPE to use if should be carried out attention to less than a meter of the patient
- Maintain door closed and management of air through mechanical system of air injection and extraction or with the support of an open window that ensures an adequate change of air per hour.
- Place easily visible and understandable warning that calls attention to the condition of isolation, the type, and the measures to consider.





Additional precautions: Droplets

PPE to use and measures to fulfill

- If direct attention on the patient or at less than a meter of him:
- Disposable surgical mask and eyeglasses or
- Disposable surgical mask with facial shield
- If the facial shield is long covering chin and involvedly the face, can be used without need for mask
- Is not necessary nor recommendable use of facial shield and eyeglasses, by the inconvenience in its use
- If there is presence of abundant secretions and procedures that produce greater dispersion of these will be carried out:
- Use of gown + apron
- Single-use gloves and individual for every patient

To apply in patients undergoing infections due to:

- Pulmonary tuberculosis
- Varicella
- Measles
- Aerosol Generating Procedures





Location of the patient

Individual room

- System of pressure of air negative, with ventilation always toward the exterior of the establishment (never toward internal nor external hallways)
- b. Support of closed door
- c. Natural ventilation
- d. If the climatic conditions do not make it possible to ventilate opening windows can be used system of air extraction toward the exterior with 6 to 12 changes per hour
- e. The ventilation with extractor cannot go toward areas of hospitalization, closed spaces, or ventilation ducts. If there does not exist another one area where to derive the ventilation should be used filters of high efficiency in retention of particles (HEPA).

 Pan American World Healt

Adequacy of natural ventilation

Air exchange per hour (AEH) according to natural ventilation conditions

Open Window (100%) + Open door	37 AEH
Open Window (100%) + Closed door	4.2 AEH
Open Window (50%) + Open door	28 AEH

Natural ventilation for infection control in health-care settings. © World Health Organization 2009. Available at: http://www.who.int/water_sanitation_health/publications/natural_ventilation.pdf





Location of the patient

Shared room

- a. Only can be an alternative if exists more than a patient with diagnostic the same, pathogen, and genotype
- b. In situations as in infections by Mycobaterium tuberculosis with risk of development of resistance to antimicrobial drugs, if there is more than one patient with the same type of infection there should be hospitalized each in individual rooms.
- c. In case of outbreaks they will put themselves in a single room those patients who carry the same infection, selecting an area of the hospital more far from the other patients and in particular of those which have greater risk of infection (e.g. Pan American World Health Organization)

Room Conditions

- They should facilitate adherence to standard precautions regarding hand hygiene and use of PPE, with:
 - 1. Washbasin with adjustable temperature water
 - 2. Disposable paper towels and soap (or single-use textile with backwash) or other hand drying system
 - Disposal of alcohol based solution containers for hand hygiene at the point of care
- 2. Space to leave aprons and breastplates to discard after care and before leaving the patient's attention area or room.
- 3. It will always be maintained while the patient is occupying that room, a notice easily visible on the door of the room, towards the corridor, with images and text that describes in a clear and simple way, the type of isolation and the precautions to take for its entrance Pan American World Health

PPE to use and measures to fulfill

- Gown or apron given risk of contamination by copious secretions of the patient or if they will be carried out procedures that facilitate the dispersion of aerosols. If there are not disposable gowns they can be of more than one use, always for care of the same patient, and shared by different members of the health team who should serve that patient. Consider its washing and daily change.
- Eyeglasses if risk of contamination is foreseen with secretions. They will be placed before the entry to the room and its retirement will be made outside the same, having carried out previously hand hygiene.
- Respirator with filter of particles (N95 or FFP2) that will be placed the
 personnel before entering the room, carrying out previously a checkup
 of its adjustment to the face. Its retirement will be made outside the
 room having carried out previously hand hygiene.





- 1. Gowns or apron at risk of contamination by copious secretions of the patient or if procedures will be performed to facilitate the dispersion of aerosols. If there are no disposable gowns, they may be of more than one use, always for the care of the same patient, and shared by different members of the health team that must attend to that patient. Consider your daily washing and replacement.
- 2. Googles if there is a risk of contamination with secretions. They will be placed before the entrance to the room and their retirement will be done outside the same, having previously performed hand hygiene.
- 3. Particle filter respirator (N95 or FFP2) to be placed by the personnel before entering the room, previously performing a check of its fit to the face. Your removal will be done outside the room having previously performed hand hygiene.





Isolation in cohort

- Is understood this type of isolation to the location in a single room of two or more patients carrying a single type of infection alike pathogenic.
- This alternative makes it possible to optimize resources and concentrate efforts of work common in a single area.





Isolation in cohort

Indications

- 1. In order to establish measures of isolation to a significant number of patients with the same disease and agent, who require the same type of precautions (contact, droplets or aerial). It permits the installation of a single type of measures to all the patients in that group according to the mode of transmission of the infection.
- 2. For control of disease outbreaks of discharge communicability or of outbreaks of difficult management.





Isolation in cohort

General measures to fulfill

- Include only confirmed cases of infection or colonization by the same infectious agent (agent, strain or `clone`).
- 2. Destine exclusive health workers for care of these patients, that should not serve other patients within the establishment.
- 3. Destine area (room or sector) exclusive for these patients, which includes nursing station, sector of inputs and baths/exclusive.
- 4. Maintain distance minimum of a meter between patient beds and opportunity with ease sufficient to carry out procedures in a patient without invading the space of the patient in contiguous bed.
- 5. The cohort is finished, setting up the area to the admission of other patients, only upon being discharged the last patient (case) of this cohort.

 Pan American World Hea

How do I define the term of isolation?

- The evidence that supports a specific behavior in order to define the termination of an isolation is limited. The regular practice and a shared rationality contribute orientations of behaviors to follow:
- If the infective period (contagion) it is known, the additional measures remain until the patient no longer is in a position to transmit the agent. (e.g. Time elapsed from symptom onset; number of days from beginning of therapy)
- In other cases the decision of the term of the isolation can be more complex and will be a local option on the basis of a series of internal considerations (evolution of cases; physical plant; assistance demand among others) that necessarily cannot be replicable in other scenarios.





Equipment: checklist for isolation

areas

- 1. Face shield
- 2. Gloves
- 3. Surgical mask
- 4. Respirators N95
- 5. Long sleeve gowns
- 6. Alcohol hand hub solution
- 7. Soap (hand)
- 8. Disposable paper tower
- 9. Sharp disposable container
- 10. Detergent for cleaning and environmental disinfection
- 11. Big trash bags
- 12. Trash bags for biological risk
- 13. Bag for dirt clothes
- 14. Hampers for used equipment





Considerations for pediatrics and neonatology

Thomas J Sandora, MD MPH, Unique aspects of Pediatric Infection Control





Considerations for pediatrics and neonatology

Family-centered care

- Restriction of visits is limited even when parents are sick
- Provide them with supplies to avoid transmission (masks, hand hygiene implements, among others)
- Educate parents and family
- Parents take part in childcare
- Support in the social network in the hospital -Mothers and family
- Infants and children may be asymptomatic carriers





Recommendations

- Do not allow visiting sick people. Exception for primary caregiver.
- Do not allow visits to other patients.
- Special care in handling diapers.
- Emphasis on hand hygiene.
- Personal protective equipment for family or primary caregiver.
- Care in preparing food.





General considerations

- Isolation does not represent smaller number of care for that patient
- Minimize risk of having the "abandoned" patient
 - The patient feels alone
 - The patient is bored





Application of the especially important natural ventilation for TB







Windows in both the sides







Conclusion

- The responsibility in fulfilling the practices for infection control in the health facilities is in every health personnel.
- It is the responsibility of those who promote, channel, and lead these actions to ensure that conditions necessary for fulfilling these practices are available.





Bibliography

- World Health Organization. Infection prevention and control of epidemic- and pandemic-prone acute respiratory diseases in health care. WHO:Geneva; 2014. Disponible en: http://www.who.int/csr/bioriskreduction/infection control/publication/en/.
- World Health Organization. WHO Guidelines on Hand Hygiene in Health Care: First Global Patient Safety Challenge Clean Care Is Safer Care 1st ed. World Health Organization, ed., Geneva, 2009; World Health Organization. Available at: http://whqlibdoc.who.int/publications/2009/9789241597906 eng.pdf.
- European Committee for Standardization. Protective clothing performance requirements and tests methods for protective clothing against infective agents.2003
- Olsen RJ, et al. Examination gloves as barriers to hand contamination in clinical practice. JAMA. 1993;270(3), pp.350–353
- Guidance for the Selection and Use of Personal Protective Equipment (PPE) in Healthcare Settings. CDC.
- CLINICAL MICROBIOLOGY REVIEWS, 0893-8512/00/\$04.0010 July 2000, p. 385–407 Vol. 13, No. 3. Risk and Management of Blood-Borne Infections in Health Care Workers
- ELISE M. BELTRAMI,* IAN T. WILLIAMSCRAIG N. SHAPIRO, AND MARY E. CHAMBERLAND
- Alter MJ. Epidemiology of hepatitis C in the West. Semin Liver Dis 1995;15:5-14.
- Carling PC, et al. Identifying opportunities to enhance environmental cleaning in 23 acute care hospitals. Infection control and hospital epidemiology, 2008;29(1):1–7. Available at: http://www.ncbi.nlm.nih.gov/pubmed/18171180.
- Ziakas PD, et al. Trends and significance of VRE colonization in the ICU: a meta-analysis of published studies. 2013PloS one, 8(9):e75658.PLOS ONE 8(9): e75658.
- Ziakas PD, Anagnostou T, Mylonakis E. The prevalence and significance of methicillin-resistant Staphylococcus aureus colonization at admission in the general ICU Setting: a meta-analysis of published studies. Crit Care Med. 2014 Feb;42(2):433-44. Available at: http://www.ncbi.nlm.nih.gov/pubmed/24145849
- Centers for Disease Control and Prevention, 2011. Laundry: washing infected material. healthcare-associated infections. Available at: https://www.cdc.gov/HAI/prevent/laundry.html





Bibliography

- Weinstein SA, et al. Bacterial surface contamination of patients' linen: isolation precautions versus standard care. Am J Infect Control. 1989 Oct;17(5):264-7. Available at: http://www.ncbi.nlm.nih.gov/pubmed/2817514
- Daschner FD y Dettenkofer M. Protecting the patient and the environment--new aspects and challenges in hospital infection control. Journal of Hospital Infection, 1997.36(1):7–15. Available at: http://www.sciencedirect.com/science/article/B6WJP-4CDJ2GD-8K/2/e706fa2c5b87b255507c5629490b38bd.
- Rutala WA y Mayhall CG. Medical waste. Infection control and hospital epidemiology.1992;13(1):38–48. Available at: http://www.ncbi.nlm.nih.gov/pubmed/1545111
- Jefferson T, et al. Physical interventions to interrupt or reduce the spread of respiratory viruses. Cochrane Database Syst Rev. 2011 Jul 6;(7):CD006207. Available at: http://www.ncbi.nlm.nih.gov/pubmed/21735402
- Wilson APR, et al. Prevention and control of multi-drug-resistant Gram-negative bacteria: recommendations from a joint working party. Journal of Hospital Infection. 2016; 92 (S1), pp S1–S44 2015, 44. Available at: http://linkinghub.elsevier.com/retrieve/pii/S019567011500314X.
- European Centre for Disease Prevention and Control, 2014. Systematic review of the effectiveness of infection control measures to prevent the transmission of carbapenemase-producing Enterobacteriaceae through cross-border transfer of patients, Stockholm. Available at: http://ecdc.europa.eu/en/publications/Publications/CPE-systematic-review-effectiveness-infection-control-measures-to-prevent-transmission-2014.pdf.
- Calfee DP, et al. Strategies to prevent methicillin-resistant Staphylococcus aureus transmission and infection in acute care hospitals. Infect Control Hosp Epidemiol. 2014; Jul;35(7):772-96. Available at: http://www.ncbi.nlm.nih.gov/pubmed/24915205.
- Siegel JD, et al.Management of multidrug-resistant organisms in health care settings, 2006Am J Infect Control. 2007 Dec;35(10 Suppl 2):S165-93. Available at: http://www.ncbi.nlm.nih.gov/pubmed/18068814
- SHEA guideline for preventing nosocomial transmission of multidrug-resistant strains of Staphylococcus aureus and Enterococcusspp. Infection control and hospital epidemiology: the official journal of the Society of Hospital Epidemiologists of America, 24(5), pp.362–386; Siegel, J.D. et al., 2007.
- American Academy of Pediatrics. The revised CDC Guidelines for Isolation Precautions in Hospitals: Implication for Pediatrics. PEDIATRICS. Vol 101 № 3, marzo 1998
- Moore DL., Essentials of paediatric infection control. Paediatric Child Health vol 6 Nº 8. Octubre 2001.
- Natural ventilation for infection control in health-care settings. © World Health Organization 2009. Disponible en: http://www.who.int/water_sanitation_health/publications/natural_ventilation.pdf
- Prevención y control de infecciones asociadas a la atención de la salud: recomendaciones básicas. OPS 2017. In press





Acknowledgment

This seminar was possible thanks to the auspices and cooperation of the Infection Control Center (CDC), according to the cooperation agreement CDC-RFA-CK13-1301. "BUILDING CAPACITY AND NETWORKS TO ADDRESS EMERGING INFECTIOUS DISEASES IN THE AMERICAS"





- Next Webminar
- March 14 2pm EST
- Occupational exposure to blood borne pathogens among health workers
- Dr. Cristiane Rapparini Coordinator Project Riscobiologico.org
- More information at:
- English: http://bit.ly/2kP8wo4





Thanks

Questions? infectioncontrol@paho.org



