## Noma-The Face of Poverty

- Noma: in Greek, "to devour"
- Cancrum Oris: in Latin,"gangrene of the mouth"
- Ciwon Iska: in Hausa,
  "the wind disease"



### Noma

- Destroys the soft tissues and bones of the face
- Starts as an ulcer in the mouth
- RAPIDLY spreads through orofacial tissues
- Has a mortality rate of 70-90%
- Claims 140,000 children per year



### Cause of Noma

#### Complex Interaction between:

- Malnutrition
- Intraoral infections
- Compromised Immunity

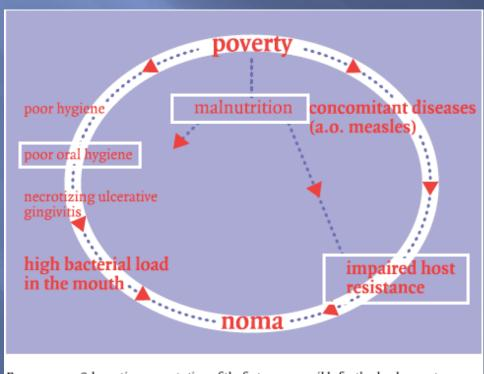



FIGURE 1.4 Schematic representation of the factors responsible for the development of noma. The Surgical Treatment of Noma (2006)

## KEY MESSAGE

Noma is NOT Contagious



Healthy
Children do
NOT
develop
noma

### **KEY MESSAGE**

4 Major Risk Factors



**Malnutrition** 



**Extreme Poverty** 



**Poor Hygiene and Sanitation** 



**Lack of Access to Medical Care** 



Recent Immunosuppressive Infection



## Risk Factor #1 Malnutrition

Both Severe and Moderately malnourished children are at risk

Lack of essential micronutrients



Nutritionally Acquired Immune Deficiency Syndrome (Nutritional AIDS)

**Growth Stunting** 



## Risk Factor #2 Poor Hygiene and Sanitation

- Contamination of food & water with human and animal waste
- Poor personal cleanliness
  - Lack of brushing teeth, bathing regularly, and washing hands and face
- Custom of bringing livestock into family living quarters



# Risk Factor #3 Recent Immuno-suppressive Infection

- Common immuno-suppressive infections that are precursors of noma include:
  - Measles
  - Malaria
  - Tuberculosis
  - HIV

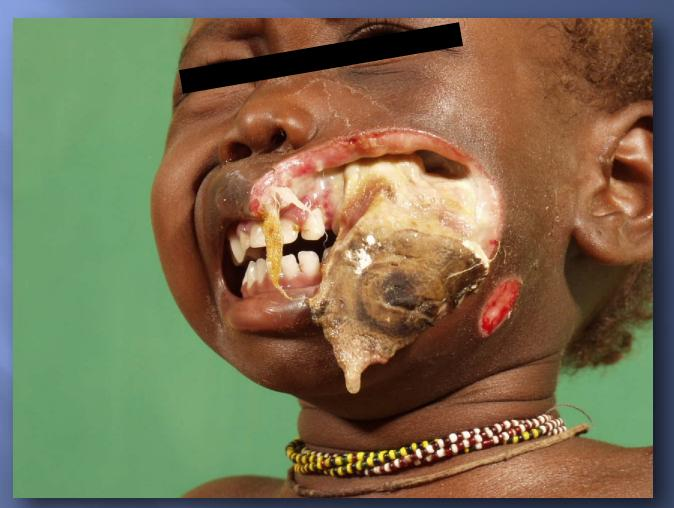


## Risk Factor #4 Lack of Access to Medical Care

#### Barriers

- Distance to community health clinic
- Rapid progression of noma allows for limited intervention time

## Our GOAL is to



prevent this tragedy!

### **KEY MESSAGE**

### Learn to recognize the **Noma Context**:

- Impoverished family
- Poor sanitation
- Chronically malnourished child
- Compromised immunity
- Recent severe infection such as measles or malaria

## Recognizing Clinical Stages of Noma in a Child at Risk

Stage 1 Stage 2 Stage 3 Stage 4 **Mucosal Lesion Facial Swelling** Gangrenous Plaque Scar Tissue Reversible **Irreversible** 

## Stage 1: Mucosal Lesion

- Acute Necrotizing Ulcerative Gingivitis
- Associated with:
  - Swollen, sore gums
  - Gums bleed when eating or when teeth are cleaned
  - Bad breath, drooling, spits a lot
  - Does not want to eat
  - Loses weight quickly



# Examples of Acute Necrotizing Ulcerative Gingivitis









All Images courtesy of: Martin S. Spiller, D.M.D

## Stage 2: Facial Swelling



If the immune system is sufficiently weakened the soft tissue against the gingival lesions start swelling.

## **Examples of Facial Swelling**





C.O.Enwonwu, The Lancet, 2006

## Stage 3: Gangrenous Plaque



In a few days, in the absence of any intervention, there is formation of a gangrenous plaque which indicates the area of future loss of tissue.

## Examples of Gangrenous Plaque







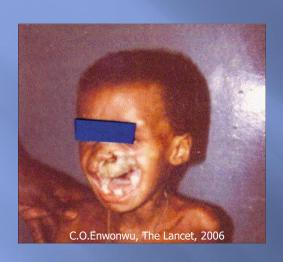
All Images Courtesy of: C.O.Enwonwu, The Lancet, 2006

## Stage 4: Scar Tissue



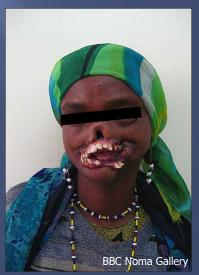
- If noma victim survives, child is left with:
  - Large scar tissue
  - Facial disfigurement
  - Speech impairment
  - Feeding problems
  - Social rejection

## **Examples of Scar Tissue**









MAMA Project Inc., Pan American Health Organization, and The University of Maryland Dental School

## BUT...

If the infection is treated early it will not progress to deep tissue loss

### KEY MESSAGE

#### Stage 1



**Mucosal Lesion** 

AND

Stage 2



Facial Swelling

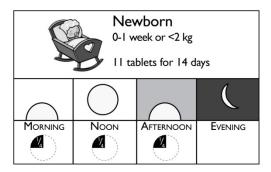
### Early Intervention Treatment

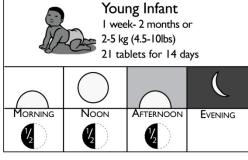
#### Treatment Protocol

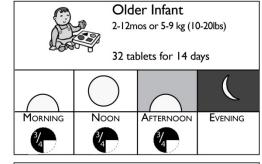
- Oral Hygiene: Disinfect mouth and gingiva with warm salt water
- Start oral amoxicillin or metronidazole
   IMMEDIATELY (See charts for doses)
- All STAGE 2 cases should begin appropriate treatments without delay while arranging URGENT MEDICAL REFERRAL
- Provide nutritional rehabilitation including supplying essential micronutrients and Vitamin A


#### Amoxicillin 250 mg - Moderate Dose


Early Intervention Regimen for Moderate Infections

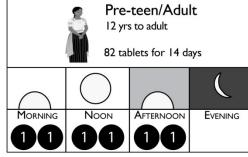












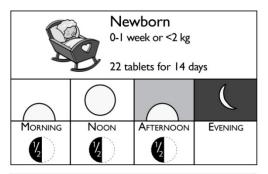
#### Notes:

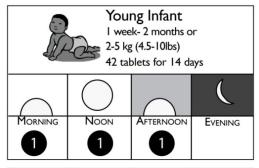
- Duration of therapy 14 days for noma, 3 days for non-severe pneumonia, 5 days for acute ear infections, 10 days for tonsilitis.
- If care is delayed, and the child presents a swollen cheek use the double dose: Save patient's life and limit permanent damage to the face.
- Maintain AMOXICILLIN 250 mg Emergency Stock in Child Survival Kit in each village to avoid treatment delays.
- Treat gingiva-stomatitis following measles or malaria in a malnourished child to prevent progress to noma. Also include essential micronutrient supplements, Vitamin A triple dose, Dentifrice, and improved nutrition (ie. eggs and oil).
- Metronidazole with Amoxicillin recommended if both are available. Amoxicillin/clavulanate is another excellent option with or without metronidazole.
- Seek consultation as soon as possible. Continue treatments while traveling to the clinic or hospital. When child comes to attention, dispense full number of doses so that treatment can continue in event of further delay.
- If Amoxicillin is in capsule: Open and divide powdered contents. Tablets may be crushed and mixed with breast milk food, liquid or sugar and fed to children with spoon.
- Taking with food is not necessary but can help if stomach is upset.
- Amoxicillin used for tonsillitis, ear infections, sinusitis, lung infections (pneumonia), eye infection after measles, soft tissue, skin, umbilical (navel) and urinary infections. Use double dose for critical illness and delayed treatment. (See page 8 in IMCl booklet.)
- Critically ill malnourished child may not express signs of infections. Therefore, it may be life-saving to begin a course of broad spectrum oral antibiotics such as cotrimoxazole and/or metronidazole and amoxicillin while referring to a higher level of care.
- Category B: Safe in Pregnancy

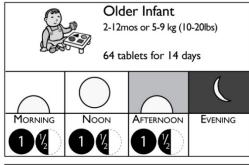
©2009 MAMA Project, Inc. mamaproject@enter.net MAMAProject.org Prevention and Control of Noma in Nigeria


#### Amoxicillin 250 mg - High Dose


Emergency Early Intervention Regimen for Noma, Severe Pneumonia, and other Serious Infections

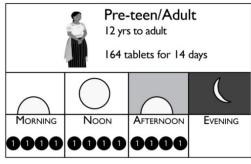












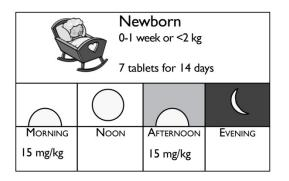
#### Notes:


- At first sign of early noma, begin AMOXICILLIN 250mg/tablet. Continue 14 days.
- If care is delayed, and the child presents a swollen cheek use the double dose: Save patient's life and limit permanent damage to the face.
- Maintain AMOXICILLIN 250 mg Emergency Stock in Child Survival Kit in each village to avoid treatment delays.
- Treat nerotizing gingiva-stomatitis following measles or malaria in a malnourished child to prevent progress to noma. Also include essential micronutrient supplements, Vitamin A triple dose, Dentifrice, and improved nutrition (ie. eggs and oil).
- Metronidazole with Amoxicillin recommended if both are available. Amoxicillin/clavulanate is another excellent option with or without metronidazole.
- Seek consultation as soon as possible. Continue treatments while traveling to the clinic or hospital. When child comes to attention, dispense full number of doses so that treatment can continue in event of further delay.
- If Amoxicillin is in capsule: Open and divide powdered contents. Tablets may be crushed and mixed with breast mills, food, liquid or sugar and fed to children with spoon.
- Taking with food is not necessary but can help if stomach is upset.
- Amoxicillin used for tonsillitis, ear infections, sinusitis, lung infections (pneumonia), eye infection after measles, skin, soft tissue, umbilical (navel) and urinary infections. Use double dose for critical illness and delayed treatment.
- Critically ill malnourished child may not express signs of infections. Therefore, it may be life-saving to begin a course of broad spectrum oral antibiotics such as cotrimoxazole and/or metronidazole and amoxicillin while referring to a higher level of care.
- Category B: Safe in Pregnancy

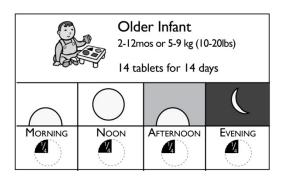
©2009 MAMA Project, Inc. mamaproject@enter.net MAMAProject.org Prevention and Control of Noma in Nigeria


#### Metronidazole 250 mg

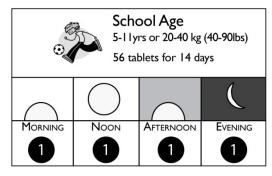
Emergency Early Intervention for Noma and Suspected Pre-Noma Lesions, and other Infections

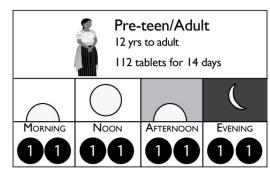












#### Notes:

- At first sign of early noma, begin METRONIDAZOLE 250mg/tablet. Continue 14 days.
- Maintain METRONIDAZOLE 250 mg Emergency Stock in Child Survival Kit in each village to avoid treatment delays.
- Treat nerotizing gingiva-stomatitis following measles or malaria in a malnourished child to prevent progress to noma. Also include essential micronutrient supplements, Vitamin A triple dose, Dentifrice, and improved nutrition (ie. eggs and oil).
- Metronidazole with Amoxicillin recommended if both are available. Amoxicillin/clavulanate is another excellent option with or without metronidazole.
- Seek consultation as soon as possible. Continue treatments while traveling to the clinic or hospital. When child comes to attention, dispense full number of doses so that treatment can continue in event of further delay.
- If METRONIDAZOLE is in capsule: Open and divide powdered contents. Tablets may be crushed and mixed with breast milk, food, liquid or sugar and fed to children with spoon.
- Taking with food is not necessary but can help if stomach is upset.
- Also use for eye infection after measles, with Amoxillin.
- Metronidazole is also used for trichomoniasis, bacterial vaginosis, amebic liver abscess, intestinal amebiasis, pelvic and abdominal infections (with other antibiotics), giardiasis, c.difficile diarrhea.
- Critically ill malnourished child may not express signs of infections. Therefore, it may be life-saving to give a course of broad spectrum antibiotics such as cotrimoxazole and/or metronidazole and amoxicil-lin while referring to a higher level of care.
- Category B: Safe in Pregnancy

©2009 MAMA Project, Inc. mamaproject@enter.net MAMAProject.org Prevention and Control of Noma in Nigeria

### **Oral Disinfectant Mouth Wash**

- Start by gently cleaning the gums and teeth with a damp cloth soaked in clean, warm water
- Rinse mouth with warm salt water or any available oral disinfectant
  - Note: If using hydrogen peroxide, mix I part hydrogen peroxide with 5 parts water
- Use 4 cups each day until the bleeding stops Rinse and spit. Do not drink the salt water!
- When well, clean mouth and rinse with water or salt water at least daily to keep the gums strong.



## Specific Nutritional Deficiencies Associated with Noma:

- Vitamin A
- Zinc
- Selenium
- Protein
- Other minerals and vitamins, including B's C, D, and more



#### Stage 3



Gangrenous Plaque

## Late Intervention Treatment

#### Treatment Protocol

- Provide Early Intervention Treatment
- Bring the child to a specialist as soon as possible. If unable follow these steps:
  - 1) Gently pull away dead skin with tweezers, being careful not to remove adherent gangrenous plaque
  - 2) Wash the inside of the sore with hydrogen peroxide diluted one part hydrogen peroxide to five parts cooled boiled water. (Be sure you measure the hydrogen peroxide carefully. Too strong a solution will cause further tissue damage) You can also clean the wound with an iodine solution.)
  - 3) Prepare a dressing by:
    - Soaking cotton gauze in salt water.
    - Squeezing out the extra water so that it is damp
  - 4) Place dressing in the wound and cover it with a dry bandage.
  - 5) Every day, remove the bandage, wash the wound with dilute (1:5) hydrogen peroxide, and put in a new dressing. Do this until the wound does not smell anymore and there is not more dark dead skin.

#### Stage 4



Scar Tissue

## Late Intervention Treatment

- Treatment Protocol:
  - Surgery to release the scar, and close the wound
  - Dental care, including possibly jaw wiring to hold the mouth in a function position during healing
  - Physical therapy and speech therapy to restore function
  - Counseling, especially if the family believes that noma is a curse

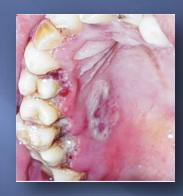
## Treat the illness that provoked the occurrence of Noma

- If child has malaria treat with anti-malarial drugs.
- Look for any other illness, especially measles and tuberculosis, and treat appropriately

# These Oral Diseases can allow a Portal of Entry for Noma:



Thrush, Yeast, Candida



Acute nectrotizing ulcerative gingivitis



Chicken Pox



Herpes on Hard Palate or Lips



Koplik Spots (Early Sign of Measles)



Measles

### Treatment is Good

BUT

PREVENTION is BETTER

## Prevention #1: Teach Good Nutrition

Eggs Moat Fish

Rich in protein, builds strong tissues, repairs damage from trauma

Oil from:

Palm Nut Ground Nuts



Coconut

Supplies energy, helps vitamins get absorbed, helps brain development in young kids

#### **Fruits and Vegetables**





Rich in Vitamins to strengthen the immune system and gums

Good Nutrition

Peas and Beans



Provides proteins to prevent cavities and sore gums

**Amaranth Tops** 

**Spinach** 

Beet & Carrot



Vitamin Rich Vegetables help prevent cavities and sore gums

### Prevention #2:



## Administer Vitamin A

### **Focus on Vitamin A**

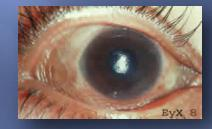
- Functions
  - Improves Immunity
  - Vision (night, day, color)
  - Skeletal Growth
  - Fetal Development
  - Fertility
- Vitamin A Prevents Infections and Improves Growth



## Vitamin A can also Prevent Nutritional Blindness



Xerophthalmia
Dry Eye



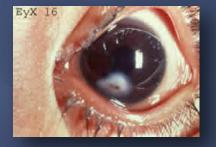
Hazy dry cornea poor quality — Keratomalacia



**Bitot Spots** 



Gelatinous cornea, bulging, about ready to rupture. If that happens, the eye will be permanently blind.



Same eye, healed by timely Vitamin A capsules. Scar remains, but vision is good.



#### Vitamin A Mega-Dose Capsules

#### 200,000 International Units/Capsule Prevention & Treatment Doses

Repeat this dose as recommended for emergency indications

| Age:  | UNITS /Dose | Capsule   | Notes:                               |
|---|-------------|-----------|--------------------------------------|
| Infants less than 6 months: Non-breast-fed, or breast-fed if mother has not received supplemental vitamin A | 50,000      | 1/4       | Breast milk<br>provides<br>Vitamin A |
| has not received supplemental vitalini A  |             | (2 drops) |                                      |
| Infants 6 to 12 months:<br>Every 4-6 months   | 100,000     | 1/2       | Give eggs,<br>milk, greens,          |
| Livery 1 o months   |             | (4 drops) | fruits, colored vegetables           |
| Children over 12 months:<br>Every 4-6 months  | 200,000     | 1         | Not safe for girls or women          |
| Mothers within 6 weeks after delivery   | 200,000     | 1         | who may<br>become<br>pregnant!       |

# Recommendations for Vitamin A Administration (2002 IVACG)

| Population                   | Amount of Vitamin A to be administered                                 | Time of Administration  |
|------------------------------|--|---|
| Infants 0-5 months           | 3 doses of 50,000 IU each with at least 1 month interval between doses | At each DTP contact (6,10, and 14 weeks) otherwise at other opportunities |
| Infants 6-11 months          | 100,000 IU as a single dose every 4-6 months                           | At any opportunity (e.g., measles immunization)                           |
| Children 12 months and older | 200,000 IU as a single dose every 4-6 months                           | At any opportunity  |
| Postpartum Women             | 2 doses of 200,000 IU at least 1 day apart                             | As soon after delivery as possible and not more than 6 weeks later.       |

### **Prevention #3:**



## Micronutrients

#### Micronutrients

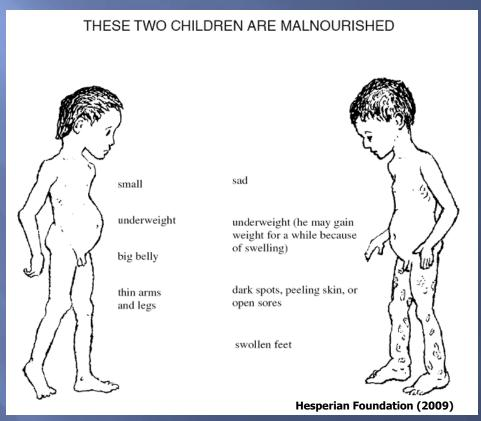
Government mandated food fortification

Flour \* Sugar \* Salt \* Milk \* Margarine

- Focused supplements for women and children
- Multivitamins and mineral tablets
- Home food fortification with micronutrient powders



## Recognizing Malnutrition



- Acute Marasmus
- Wasting
- Too Thin
- Can be Moderate or Severe

- Kwashiorkor
- Protein Deficient
- Swollen
- Always Severe

## Chronically Malnourished Children

- May not look as ill as wasted or swollen children
- Growth Stunting
- "Hidden Hunger"

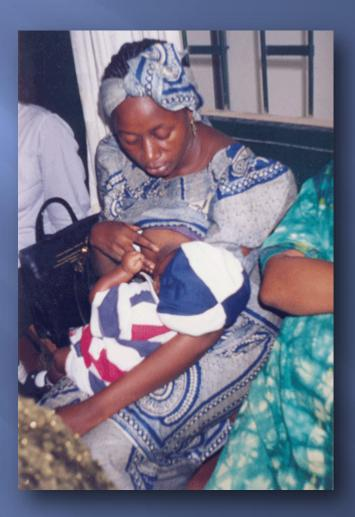


#### **Prevention #4:**



## Improved diet for pregnant and nursing mothers

### **Prevention #5:**



## Breastfeeding

### Breast Milk is PERFECT Food!

- It is clean, convenient, and FREE!
- Helps the womb stop bleeding following birth
- Protects baby from infections or illnesses by passing on the mother's defenses against disease through her milk



#### KEY MESSAGE

#### **Breastfeeding Saves Lives**

- Start Breastfeeding within the FIRST HOUR of birth
- Exclusive breast feeding for first 6 months
- Continue breast feeding for at least two years
- Wean slowly
  - Start with easily digested foods
  - Every few days add something new:
    - Mashed fruits, vegetables, eggs, meats, and fats




#### **Prevention #6:**



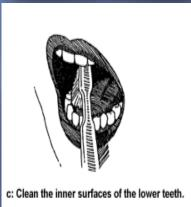
## Personal Hygiene

## Oral Hygiene

#### **Proper Brushing Technique**









## **Keep Mouth Clean Starting at Infancy**

- Clean baby's gums after each feeding using a clean soft cloth
- Clean baby's teeth using a small soft bristled toothbrush
- Avoid feeding bottles to prevent tooth decay and gum disease
- Rinse child's mouth after every meal

## Personal Hygiene

- Wash your hands and child's hands and face before and after each feeding with CLEAN water
- Bathe Regularly



#### **Prevention #7:**



## **Community Wide Infection Control**

#### Infection Control Interventions

**Immunizations** 

(Especially MEASLES)

Limits the frequency and spread of common infectious diseases like measles, tuberculosis, and tetanus

**Deworming** 

Control Intestinal Parasites

Insecticide Treated
Bed Nets

Prevent Malaria spread by Mosquitoes

## **Prevention #8:**



### Sanitation

### Clean Water and Food

- Keep community water sources free of contamination
- Water must be boiled and covered to prevent contamination in the home
- Wash and dry dish and spoon before and after use and cover utensils with a clean cloth
- Germs grow quickly in food that is not consumed immediately, so store after no more than 2 hours



## **Waste Disposal**

Dispose properly of all human waste to stop the spread of diseases.



## **Keep Livestock out of Home**

Do not allow animals in areas where children sit, play or sleep.



Build Fences!



# With Prevention and Control of Noma in Communities:

- Many other common disease that lead to death will be prevented
- The lives of many women and children will be saved
- School performance will improve
- A healthier environment will lead to a higher quality of life

