## COLOMBIA

Population: 46 155 958

Income group: Middle

Gross national income per capita: \$3 250

INSTITUTIONAL FRAMEWORK	
Lead agency Funded in national budget	Ministry of Transportation Yes
National road safety strategy Measurable targets Funded	Yes Yes Yes


NATIONAL LEGISLATION	
NATIONAL LEGISLATION	
Speed limits set nationally Local authorities can set lower limits Maximum limit urban roads Enforcement <sup>a</sup>	Yes No 60 km/h 0 1 2 3 4 5 6 7 8 9 10
Drink-driving law  BAC limit – general population  BAC limit – young or novice drivers  Random breath testing and/or police cher  Road traffic deaths involving alcohol  Enforcement <sup>a</sup>	Yes 0.04 g/dl 0.04 g/dl ckpoints Yes 3% <sup>b</sup> 0 1 2 3 4 5 6 7 8 9 10
Motorcycle helmet law Applies to all riders Helmet standards mandated Helmet wearing rate Enforcement <sup>a</sup>	Yes Yes Yes 97% <sup>c</sup> 0 1 2 3 4 5 <b>6</b> 7 8 9 10
Seat-belt law Applies to all occupants Seat-belt wearing rate Enforcement <sup>a</sup>	Yes Yes 82%° 0 1 2 3 4 5 6 <b>7</b> 8 9 10
Child restraints law Enforcement <sup>a</sup>	Yes 0 1 2 3 4 5 6 7 8 9 10

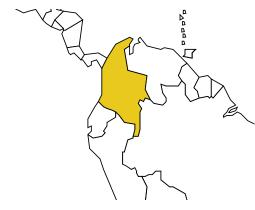
- <sup>a</sup> Enforcement score represents consensus based on professional opinion of respondents, on a scale of 0 to 10 where 0 is not effective and 10 is highly effective.

  b 2007, Ministry of Transportation (SIAT-RNAT).

  c 2007–2008 Road Prevention Fund. Use of helmets that meet a regulatory standard: 70%.

VEHICLE STANDARDS	
Car manufacturers required to adhere to standards on Fuel consumption Seat-belt installation for all seats	Yes Yes
ROAD SAFETY AUDITS	
Formal audits required for major new road construction projects Regular audits of existing road infrastructure	No Yes
PROMOTING ALTERNATIVE TRANSPORT	
National policies to promote walking or cycling National policies to promote public transportation	Yes Yes

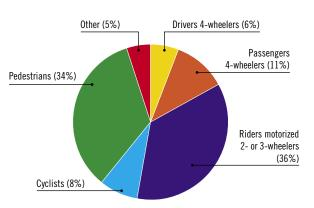




DATA	
Reported road traffic fatalities 5 409 <sup>d</sup> (80% males, 20% females)	
Reported non-fatal road traffic 38 727°	injuries (2007)
Costing study available Yes (deaths and injuries)	

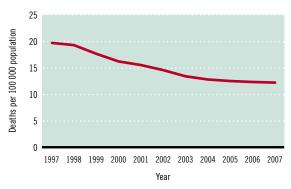
- Mational Institute of Legal Medicine and Forensic Sciences, defined as died within 30 days of the crash.
- <sup>e</sup> National Institute of Legal Medicine and Forensic Sciences.

## **DEATHS BY ROAD USER CATEGORY**



Source: 2007, National Institute of Legal Medicine and Forensic Sciences

## TRENDS IN ROAD TRAFFIC DEATHS



Source: Ministry of Transportation, National Institute of Legal Medicine and Forensic Sciences, Road Prevention Fund

REGISTERED VEHICLES	
4 951 225 total (2007)	
Motorcars	36%
Motorized 2- and 3-wheelers	39%
Minibuses, vans, etc. (seating <20)	17%
Trucks	4%
Buses	3%
Non-motorized vehicles	<1%
Other	<1%