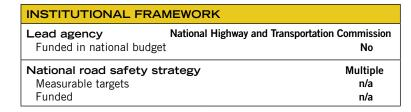
CUBA

Population: 11 267 883

Income group: Middle

Gross national income per capita: \$4 571

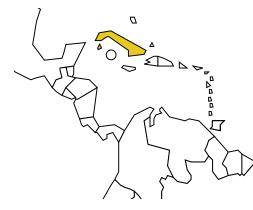


NATIONAL LEGISLATION							
Speed limits set nationally Local authorities can set lower limits Maximum limit urban roads Enforcement ^a	0	1	2	3	4	<u>5</u>	Yes No 50 km/h)6 7 8 9 10
Drink-driving law BAC limit – general population BAC limit – young or novice drivers Random breath testing and/or police checkpo Road traffic deaths involving alcohol Enforcement ^a	oin ©		2	3	<u>4</u>)5	Yes None ^b None ^b Yes 30% ^c 6 7 8 9 10
Motorcycle helmet law Applies to all riders Helmet standards mandated Helmet wearing rate Enforcement ^a	0	1	2	3	4	5	Yes Yes No 95% ^d 6 7 8 9 10
Seat-belt law Applies to all occupants Seat-belt wearing rate Enforcement ^a	0	1	2	3	4		Yes No 70% Front ^e 6 7 <mark>8</mark> 9 10
Child restraints law Enforcement ^a							No n/a

- ^a Enforcement score represents consensus based on professional opinion of respondents, on a scale of 0 to 10 where 0 is not effective and 10 is highly effective.
- Drink–driving not defined by BAC limit. 2007, Forensic Medicine Institute, Ministry of Public Health. 2007, National Transportation Directorate, Ministry of Internal Affairs.
- 2007, National Transportation Directorate, Ministry of Internal Affairs, only applies to cars with seat-belts or those manufactured after 2001.

VEHICLE STANDARDS	
No car manufacturers	
ROAD SAFETY AUDITS	
Formal audits required for major new road construction projects Regular audits of existing road infrastructure	No No
PROMOTING ALTERNATIVE TRANSPORT	
National policies to promote walking or cycling National policies to promote public transportation	Yes No

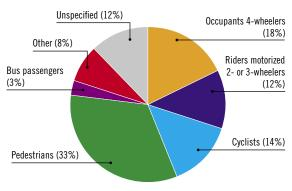
POST-CRASH CARE	
Formal, publicly available pre-hospital care system	Yes
National universal access number	Yes



DATA
Reported road traffic fatalities (2007) 994 ^f (79% males, 21% females)
Reported non-fatal road traffic injuries (2007) 7 507 ^s

Health data, defined as died within 1 year of the crash.
 National Transportation Directorate data.

DEATHS BY ROAD USER CATEGORY



Source: 2007, Ministry of Health

TRENDS IN ROAD TRAFFIC DEATHS



Source: National Statistics Directorate, Ministry of Public Health, 2006–2007

REGISTERED VEHICLES	
658 003 total (2008)	
Motorcars	36%
Motorized 2- and 3-wheelers	33%
Minibuses, vans, etc. (seating <20)	13%
Trucks	13%
Buses	3%
Other	2%