PUERTO R

- ^a Associate WHO Member State.
- **b** Questionnaire completed by National Data Coordinator (no consensus meeting).

Population: 3 991 000

Income group: High

Gross national income per capita: \$14 720

INSTITUTIONAL FRAMEWORK		
Lead agency Funded in national budget	Department of Transportation and Public Works Yes	
National road safety stra Measurable targets Funded	ategy Multiple n/a n/a	

NATIONAL LEGISLATION	
Speed limits set nationally Local authorities can set lower limits Maximum limit urban roads Enforcement ^c	Yes No 40 km/h —
Drink-driving law BAC limit – general population BAC limit – young or novice drivers Random breath testing and/or police checkpoints Road traffic deaths involving alcohol Enforcement ^c	Yes 0.08 g/dl 0.0 g/dl Yes 42% ^d —
Motorcycle helmet law Applies to all riders Helmet standards mandated Helmet wearing rate Enforcement ^c	Yes Yes Yes —
Seat-belt law Applies to all occupants Seat-belt wearing rate Enforcement ^c	Yes Yes 93%° —
Child restraints law Enforcement ^c	Yes —

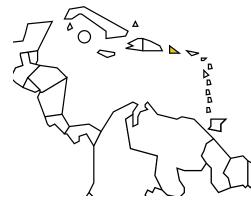
- ^c Enforcement score represents consensus based on professional opinion of respondents, on a
- scale of 0 to 10 where 0 is not effective and 10 is highly effective.

 d 2007, US DOT/NHTSA Fatality Analysis Reporting System (FARS).

 2006, US Department of Transportation/National Highway Traffic Safety Administration.

VEHICLE STANDARDS	
No car manufacturers	
ROAD SAFETY AUDITS	
Formal audits required for major new road construction projects Regular audits of existing road infrastructure	No No
PROMOTING ALTERNATIVE TRANSPORT	
National policies to promote walking or cycling National policies to promote public transportation	No Yes

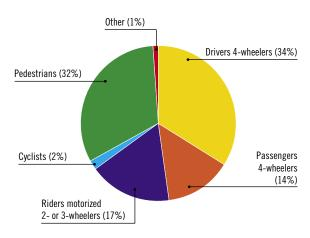
POST-CRASH CARE	
Formal, publicly available pre-hospital care system	Yes
National universal access number	Yes



DATA	
Reported road traffic fatalities (2007) 452 ^f (81% males, 19% females)	
Reported non-fatal road traffic injuries 39 888 ^g (July 2007–July 2008)	
Costing study available Yes (deaths and injuries)	

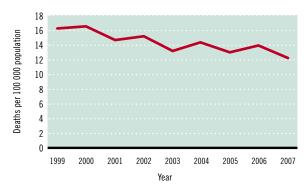
- Police data, defined as died within 30 days of the crash.
 Automobile Accident Compensation Administration data.

DEATHS BY ROAD USER CATEGORY



Source: 2007 Annual Report, Traffic Department, Puerto Rico Police

TRENDS IN ROAD TRAFFIC DEATHS



Source: Institute of Forensic Science of Puerto Rico; Age-adjusted death rates per 100 000 population, Puerto Rico 2000 Census population

REGISTERED VEHICLES	
3 165 543 total (July 2006 – July 2007) Motorcars Motorized 2- and 3-wheelers Trucks Buses Other	90% 4% 2% <1% 3%