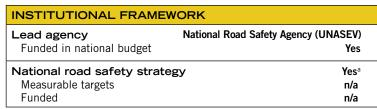
URUGUAY

Population: 3 339 700

Income group: Middle

Gross national income per capita: \$6 380



^a Not formally endorsed by government.

NATIONAL LEGISLATION	
Speed limits set nationally Local authorities can set lower limits Maximum limit urban roads Enforcement ^b	Yes No 45–75 km/h 0 1 2 3 4 5 6 7 8 9 10
Drink-driving law BAC limit – general population BAC limit – young or novice drivers Random breath testing and/or police chec Road traffic deaths involving alcohol Enforcement ^b	Yes 0.08 g/dl 0.08 g/dl kpoints Yes 38%° 0 1 2 3 4 5 6 7 8 9 10
Motorcycle helmet law Applies to all riders Helmet standards mandated Helmet wearing rate Enforcement ^b	Yes Yes No 50%d 0 1 2 3 4 5 6 7 8 9 10
Seat-belt law Applies to all occupants Seat-belt wearing rate Enforcement ^b	Yes Yes — 0 1 2 3 4 5 6 7 8 9 10
Child restraints law Enforcement ^b	Yes 0 1 2 3 4 5 6 7 8 9 10

- Enforcement score represents consensus based on professional opinion of respondents, on a scale of 0 to 10 where 0 is not effective and 10 is highly effective.
 2006, Faculty of Humanities Technical Forensics Institute.
- Study by Advanced Trauma Life Support Course in Uruguay.

VEHICLE STANDARDS	
Car manufacturers required to adhere to standards on Fuel consumption Seat-belt installation for all seats	No No
ROAD SAFETY AUDITS	
Formal audits required for major new road construction projects Regular audits of existing road infrastructure	Yes Yes
PROMOTING ALTERNATIVE TRANSPORT	
National policies to promote walking or cycling	No No

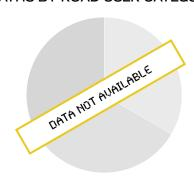
POST-CRASH CARE	
Formal, publicly available pre-hospital care system	No
National universal access number	n/a



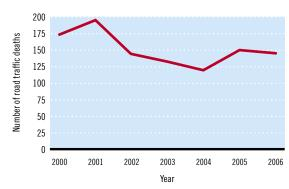
DATA
Reported road traffic fatalities (2006) 427° (78% males, 22% females)
Reported non-fatal road traffic injuries (2007) 20 729 ^f
Costing study available Yes (deaths and injuries)

Police data, defined as died within 30 days of the crash. Police and Health data.

DEATHS BY ROAD USER CATEGORY



TRENDS IN ROAD TRAFFIC DEATHS



Source: National Highway Administration Directorate, based on information from Departmental Police Headquarters

REGISTERED VEHICLES	
952 000 total (2007) Motorcars Motorized 2- and 3-wheelers Minibuses, vans, etc. (seating <20) Trucks	48% 44% 1% 7%