# ISOLATION PRECAUTIONS - DROPLET

## **MASK**

- Surgical mask in case of direct patient care (<1 meter away)</li>
- Ensure face mask is correctly adjusted





- Single room if possible
- Shared group room with separation of one meter between beds
- Always keep the door closed

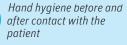


- Avoid transfer of patients to other hospital areas
- If transfer is required, the patient must put on a surgical mask at all times whilst outside the room

## **GOWN**

- Use when at risk of splashing and contact with secretions
- Possible use of waterproof gown if extensive contact with secretions is anticipated





### **GLOVES**

 Single-use against risk of splashing or contact with secretions



- If there is risk of splashing
- Can be replaced by a face shield





# ISOLATION PRECAUTIONS - AEROSOLS

# MASK

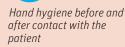
- O Before entering the room, place a high efficiency respirator mask on (N95, pff2 or equivalent)
- Ensure face mask is correctly adjusted





- Use when at risk of splashing and contact with secretions
- O Possible use of waterproof gown if extensive contact with secretions is anticipated







- O Single room if possible
- Shared group room with separation of one meter between beds
- Ventilation always at the exterior of the building
- Always keep the door closed



- Avoid transfer of patients to other hospital areas
- if transfer is required, the patient must put on a surgical mask at all times whilst outside the room

# **GLOVES**

O Single-use against risk of splashing or contact with secretions



- If there is risk of splashing
- O Can be replaced by a face shield





# ISOLATION PRECAUTIONS - CONTACT







# **ISOLATION PRECAUTIONS – DROPLET**

### MASK

- Surgical mask in case of direct patient care (<1 meter away)</li>
- Ensure face mask is correctly adjusted





- Single room if possible
- Shared group room with separation of one meter between beds
- Always keep the door closed

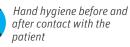


- Avoid transfer of patients to other hospital
- If transfer is required, the patient must put on a surgical mask at all times whilst outside the room

# GOWN

- Use when at risk of splashing and contact with secretions
- Possible use of waterproof gown if extensive contact with secretions is anticipated





# **GLOVES**

 Single-use against risk of splashing or contact with secretions



- If there is risk of splashing
- Can be replaced by a face shield





# **ISOLATION PRECAUTIONS – AEROSOLS**

# MASK

- Before entering the room, place a high efficiency respirator mask on (N95, pff2 or equivalent)
- Ensure face mask is correctly adjusted



## GOWN

- Use when at risk of splashing and contact with secretions
- Possible use of waterproof gown if extensive contact with secretions is anticipated







- O Single room if possible
- Shared group room with separation of one meter between beds
- Ventilation always at the exterior of the building
- Always keep the door closed



- Avoid transfer of patients to other hospital areas
- if transfer is required, the patient must put on a surgical mask at all times whilst outside the room

# **GLOVES**

 Single-use against risk of splashing or contact with secretions



- If there is risk of splashing
- Can be replaced by a face shield





# **ISOLATION PRECAUTIONS – CONTACT**





- Single room if possible
- Shared group room with separation of one meter between beds
- Always keep the door closed
- O Patients require an exclusive bathroom



 Avoid transfer of patients to other hospital areas

# OGGLES

• In all situations indicated by safety precautions

**MASK** 



 In all situations indicated by standard precautions



